


## AMERICAN BATTLE MONUMENTS COMMISSION

## Fiscal Year 2022 Annual Financial Report

And



Tablets of the Missing inside the chapel at Brookwood American Cemetery, England.



The Second Gentleman of the United States, Douglas Emhoff, visiting Manila American Cemetery, Philippines.



Staff wearing new uniforms at Manila American Cemetery, Philippines.

#### On the cover:

Montfaucon Monument in France seen from adjacent ruins of a church destroyed in World War I.



# Letter from the Secretary

I am humbled by the trust President Biden granted me by naming me to serve as Secretary of the American Battle Monuments Commission (ABMC), in May 2022, following former Secretary Mark Hertling's reappointment as an ABMC Commissioner and subsequent election by his Board colleagues to serve as our Chairman. Those of us privileged to be associated with the Commission consider ourselves guardians of a trust between the American government and its people. That trust is to always ensure proper respect is provided those who made the ultimate sacrifice on the fields and seas of battle. It is to them that our overseas cemeteries and worldwide memorials pay tribute. While honoring the sacrifice of America's armed services has always been and will always remain the core mission of the ABMC, I look forward toward transforming our agency to a visitor services focus—in person and virtual. It is a noble mission that I am proud to be part of.

Within these pages we present the Commission's financial statements and performance results for the year ending September 30, 2022.

Operations during the year began to return to normal as the world emerged from restrictive Covid-19 pandemic protocols. During the fiscal year all of our cemeteries and visitor centers were again opened to visitation, while our administrative offices in Arlington, Va., and Paris, France, transitioned into a "new normal" hybrid operation, with increased remote work and telework opportunities for our employees.

Of significance to our commemorative mission, we were able to conduct full Memorial Day ceremonies at all of our cemeteries in May, after a two-year hiatus due

ABMC Secretary Charles K. Djou

to Covid. Memorial Day events are historically our largest annual commemorations and to mark the return to normalcy. 10 of our 11 Commissioners dispersed to sites around the world to participate in these renewed events and welcome visitors back.

We continued to advance our strategic objective of continuously improving our visitor experience. Construction began on a new visitor center at Netherlands American Cemetery, and exhibit design development continued at Oise-Aisne American Cemetery in France and North Africa American Cemetery in Tunisia. In a significant development, the National Cemetery Administration (NCA) gave ABMC approval to build our planned interpretive center on the grounds of our Honolulu Memorial, situated within the NCA's National Memorial Cemetery of the Pacific. Moving the interpretive center from its previously planned site outside the cemetery to the memorial grounds will allow us to complete this long-overdue project sooner and at less cost, while better connecting the story being told with those the memorial and the cemetery honors.

Our Education Program also continued to mature during the reporting period. In partnership with American History Unbound, we presented a stage production of "The Eyes of the World: D-Day – VE Day" at the Kennedy Center in



The Guadalcanal Memorial in the Solomon Islands was the site of an 80th Anniversary commemoration of the Battle of Guadalcanal.

Washington, D.C., following up the previous year's successful inaugural production at Carnegie Hall in New York City. Our partnership with the Smithsonian American Art Museum continued to expand awareness of our mission and commemorative sites through our historians participation in several Smithsonian virtual programs. And we completed work on "American Armed Forces and Battles in the Pacific: World War II", a 500-page history of the war in the Pacific highlighting ABMC sites and personalities; this is a companion volume to our previous publication covering the war in Europe.

We continued to find new and innovative ways to tell the story of those we honor, our staff and the ABMC. During this fiscal year, we initiated a 360-degree photo tour for 26 cemeteries and four U.S.-based monuments that, when launched, will allow unprecedented visual access to our sites to audiences around the world. Two ABMC burials of identified World War II remains; five Operation Benjamin events, during which Latin Cross headstones that had marked the graves of Jewish soldiers were replaced with Star of David headstones; the most ambitious Memorial Day engagements to date; and the largest off-anniversary commemoration of D-Day in many years resulted in ABMC's hashtag trending for the first time ever, and increased ABMC's audience engagement by 800%.

A collaborative effort that concluded during the year was completion of an inventory of the Pershing Hall Collection in accordance with a 2020 agreement between ABMC and the Department of Veterans Affairs (VA). Under that agreement, the Pershing Hall Collection, which had been under the jurisdiction, custody and control of the VA pursuant to the Veteran's Compensation Programs Improvement Act of 1991, was transferred to ABMC in light of our agency's robust Historic Preservation and Collections Management program. The VA determined that it was in its best interest to transfer the collection to the custody and control of ABMC. The transfer applies only to the artifacts and materials in the collection and not to the Pershing Hall building in Paris, France. We look forward to completing this work soon.

These are all noteworthy achievements, but maintenance of our cemeteries and monuments to the highest of standards remains ABMC's core mission. We strive always to maintain our sites to a standard commensurate to the service and sacrifice they honor. One significant challenge we have faced in this area has been the former Mardasson Memorial in Bastogne, Belgium, which ABMC assumed nominal responsibility for in December 2020. The memorial commemorates the largest land battle fought by the U.S. Army in World War II – the Battle of the Bulge. We began Phase II restoration work on this memorial in Fiscal Year 2022. However, much more work and significant currently unfunded resources are needed over the coming years to fully restore the Mardasson Memorial to an ABMC standard, while providing a safe and accessible experience for all visitors.

In March 2023, ABMC will celebrate its centennial anniversary, having faithfully kept a 100-year promise to the families of our fallen, that the sacrifice of their loved ones



Restoration in progress at the Battle of the Bulge Memorial in Bastogne, Belgium.



A new visitor center under construction at Netherlands American Cemetery.

would always be honored, and their memories will never die. ABMC cemeteries are more than a final resting place. They are the stories of our free nation, the legacies of our families, representing the diversity and values of who we are as a people. The ABMC provides lasting tribute that when our nation sends our finest abroad to fight America does not go for plunder or seizure of foreign land or enslavement of others, but for the enduring principles of freedom and democracy.

Our mission is timeless, and we are proud to carry it forward into the ABMC's second century.

#### Charles K. Djou



## **Management's Discussion and Analysis** *Mission and Organization*

## **ABMC's Mission Statement**

The American Battle Monuments Commission, the preeminent guardian of America's commemorative military cemeteries and memorials worldwide, honors the achievements of the U.S. armed forces by preserving their legacy of service and by seeking new and innovative ways of reflecting the evolving nature of sacrifice.



Sundial sculpture at Saint-Mihiel American Cemetery, France.

#### Mission

The American Battle Monuments Commission (the Commission) - guardian of America's overseas commemorative cemeteries and memorials - honors the service, achievements and sacrifice of the United States armed forces. Since 1923, the Commission has executed this mission by (1) commemorating the achievements and sacrifices of America's armed forces through the erection and maintenance of suitable memorial shrines in the U.S. when authorized by Congress and where they have served overseas since April 6, 1917; (2) designing, constructing, operating, and maintaining permanent American military burial grounds in foreign countries; and (3) controlling the design and construction on foreign soil of U.S. military memorials, monuments, and markers by other U.S. citizens and organizations, both public and private, and encouraging their maintenance. The Commission's fiscal year 2022 appropriation supported its continued commitment to the worldwide responsibilities that flow from this mission.

In performance of its mission, the Commission administers, operates, and maintains 26 permanent American military cemeteries; 32 federal memorials, monuments, and markers; and eight nonfederal memorials. Four memorials are located in the United States; the remaining memorials and all of the Commission's cemeteries are located in 17 foreign countries, the U.S. Commonwealth of the Northern Mariana Islands, the Midway Atoll, and the British dependency of Gibraltar. The Commission's World War I, World War II, and Mexico City cemeteries are closed to future burials except for the remains of U.S. war dead discovered in World War I and II battle areas.

In addition to grave sites, the World War I and II cemeteries, together with three of the memorials on U.S. soil, commemorate by name on Tablets of the Missing those U.S. service members who were missing in action or lost or buried at sea during the First and Second World Wars and the Korean and Vietnam Wars.

The Commission also administers trust funds to (1) build memorials authorized by Congress, but financed primarily from private contributions, commemorative coin proceeds, and investment earnings; and (2) maintain and repair nonfederal war memorials with private contributions.

During fiscal year 2022, the Commission continued to ensure that its commemorative cemeteries and memorials remain fitting shrines to those who have served our nation in uniform since America's entry into World War I.

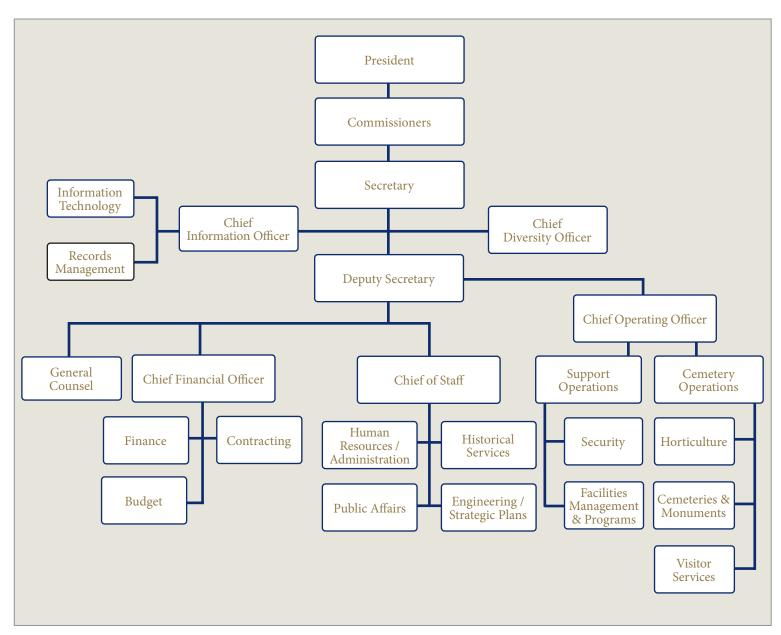


Figure 1: The Commission's Organizational Structure

#### **Organizational Structure**

The Commission's organizational structure for fiscal year 2022 is shown in Figure 1.

The Commission's policy-making body consists of a Board of Commissioners comprised of up to 11 members appointed by the President of the United States for an indefinite term and who serve without pay. However, the members of the Commission may receive reimbursement for actual expenses related to the work and travel of the Commission. The commissioners establish policy and ensure proper staff functioning in carrying out the mission of the Commission. The Commission's daily operations are directed by an Executive Level Secretary who is assisted by a Deputy Secretary.

The Commission's headquarters is in Arlington, Virginia and an Overseas Operations Office is located in Paris, France. For fiscal year 2022, the Commission had a total of 482 full-time equivalent (FTE) positions.



Chapel at Meuse-Argonne American Cemetery, France.



## **Management's Discussion and Analysis** *Operations Management*

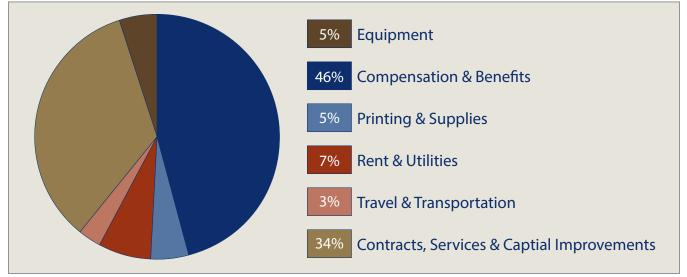


Figure 2: Fiscal Year 2022 Obligations by Object Class

Operations management activities in fiscal year 2022 focused on funding salaries and benefits, service fees, scheduled maintenance and repairs, supplies, materials, spare parts, replacement of uneconomically repairable equipment, and capital improvements.

For fiscal year 2022, the Commission received \$87,500,000 from appropriations in its Salaries and Expenses account. The Commission's Foreign Currency Fluctuations Account appropriation for fiscal year 2022 contained "such sums as may be necessary" language. Figure 2 shows how the Commission obligated funding from its Salaries and Expenses account, by object class.

The Commission has received funding for engineering, maintenance and horticulture programs that make the Commission's facilities among the most beautiful memorials in the world. These shrines to America's war dead require a formidable annual program of maintenance and repair of facilities, equipment, and grounds.

The Commission prioritizes the use of its engineering, maintenance and horticulture funds carefully to ensure the most effective and efficient utilization of its available resources. This care includes the upkeep of graves and headstones, memorial structures within and external to the cemeteries, visitor facilities, quarters for assigned personnel, roads and paths, and ornamental landscaping and fine lawns, all on approximately 1,700 acres of land. Care and maintenance of these resources requires exceptionally intensive labor at the Commission's cemeteries and memorials. Compensation and benefits consumed approximately 46% of the Commission's fiscal year 2022 spending, while the remaining 54% supported engineering, maintenance, horticulture, logistics, interpretation, services, supplies and other administrative costs critical to its operations.



North Africa American Cemetery, Tunisia.



## **Management's Discussion and Analysis** *Performance Highlights*

An overview of ABMC's strategic goals and a brief discussion of ABMC's results by strategic goal follows.

ABMC will remain the preeminent standard of excellence for maintaining America's overseas military cemeteries and iconic memorials and will work with relevant stakeholders to identify new opportunities to establish memorials in the U.S. and overseas that honor post-Korean War service and sacrifice.

Strategic objectives are as follows:

- ★ ABMC commemorative cemeteries and federal memorials are maintained and preserved to an exceptional standard commensurate with the sacrifices they honor.
- ★ ABMC will manifest its core mission by seeking opportunities to establish memorials in the U.S. and overseas to honor the post-Korean War service and sacrifice of America's armed forces.

The agency continues to make significant progress toward meeting these objectives within the next fiscal year.

ABMC will work with interagency and public partners to capture the evolving nature of service-related sacrifice as a means of ensuring the continued relevance of our commemorative efforts.

Preliminary results show that ABMC is on track to meet targets within the next fiscal year.



Conservation of a World War II temporary grave marker for display in the Netherlands American Cemetery visitor center.

#### ABMC will identify innovative methods and connections that reflect our broader recognition of sacrifice and expand national and international audiences' appreciation for the service of America's armed forces.

Strategic objectives are as follows:

- ★ ABMC will develop history-based, innovative outreach programs that combine advanced information sharing techniques with novel approaches to educational programs. Targeted programming will facilitate the education of domestic and international audiences of all ages through easy-to-use web sites, video documentaries, and written stories. Key audiences and historically underserved groups will be identified, and specialized materials and strategies will be developed to reach and inform those groups.
- ★ ABMC will establish state of the art visitor centers that both respect the diversity and dignity of our fallen while informing, preserving, and honoring the sacrifices and service of all American armed forces. Each center will provide information and interpretation in an array of multi-sensory formats.
- ★ ABMC will establish unique partnership opportunities to expand both domestic and international understanding of the service and sacrifice of our armed forces. ABMC will take deliberate action to reach Americans travelling or living abroad by partnering with organizations that provide services to travelers. ABMC will redouble foreign and domestic outreach efforts through partnerships with the military, patriotic organizations, travel-related services, the media, and academic and educational entities.

The agency continues to work towards achieving its goals for these objectives.

ABMC will sustain its mission effectiveness by recruiting, developing, and retaining a diverse, professional, and passionate workforce.

Strategic objectives are as follows:

- ★ ABMC will aggressively pursue the mandate of the President's executive orders on equity, diversity, inclusion, and accessibility, striving toward a workforce that reflects the full diversity of the American people and ensuring that public servants at all levels have an equal opportunity to succeed and lead.
- ★ ABMC will develop and retain an impassioned, ardent, and educated workforce.
- ★ ABMC will foster an environment of fairness, opportunity, mutual respect, and cultural tolerance in which everyone in the workforce is valued and treated fairly and courteously.

The Commission continues to make progress towards meeting the goals for this area.



Formal entrance gate at Luxembourg American Cemetery.



Gold leafing in progress at Florence American Cemetery, Italy.



A garden landscape at Brookwood American Cemetery, England.



Florence American Cemetery, Italy.



Former U.S. Secretary of Defense James Mattis listens to a presentation by an interpretive guide to a visiting group at Normandy American Cemetery, France.



Tree cutting underway at Mexico City National Cemetery.



Mosaic map undergoing restoration at Epinal American Cemetery, France.



## **Management's Discussion and Analysis** *Financial Analysis*

#### Assets

The Consolidated Balance Sheet reflects total assets of \$102.4 million at the end of fiscal year 2022, a decrease of \$6.4 million from the \$108.8 million at the end of fiscal year 2021. The Fund Balance with Treasury line item decreased by \$6.2 million, which is attributable to expenditures related to continued IT modernization efforts, construction of a new service area at Brittany American Cemetery, stabilization of sinkholes at the Suresnes American Cemetery and improvements related to the Normandy Pointe du Hoc site master plan. The Commission's assets reflected in the Consolidated Balance Sheet were as follows:

Accete	hy Type				
Assets	Assets by Type		%	2021	%
	Fund Balance with Treasury	\$ 100,402,921	98%	\$ 106,592,597	98%
	Cash and Foreign Accounts		0%	5,220	0%
	Accounts Receivable and Employee Advances		0%	18,525	0%
	General Property and Equipment, Net	1,258,297	1%	1,500,540	1%
	Other	617,695	1%	705,611	1%
	Total Assets	\$102,395,006	100%	\$108,822,493	100%

#### Liabilities

The Commission's Consolidated Balance Sheet reflects total liabilities of \$11.9 million at the end of fiscal year 2022, a \$0.4 million increase from the previous year's total liabilities of \$11.5 million. Liabilities are categorized as intragovernmental liabilities or liabilities held with the public. Intragovernmental liabilities totaled \$0.7 million in fiscal year 2022 compared to \$0.9 million in fiscal year 2021. Liabilities held with the public totaled \$11.2 million in fiscal year 2022 compared to \$10.6 million in fiscal year 2021. The composition of the Commission's liabilities was as follows:

#### Liabilities by Type

	2022	%	2021	%
Accounts Payable	\$ 6,052,637	51%	\$ 4,818,178	42%
Other Liabilities	5,864,726	49%	6,652,750	58%
Total Liabilities	\$ 11,917,363	100%	\$ 11,470,928	100%



Exhibit design concept in development for Oise-Aisne American Cemetery, France.

#### Net Position

The Commission's Consolidated Balance Sheet and Consolidated Statement of Changes in Net Position reflect a Net Position of \$90.5 million at the end of fiscal year 2022, a 7% decrease from the \$97.4 million net position in fiscal year 2021. The decrease is mainly attributable to the decrease in Fund Balance with Treasury. Net Position is the sum of Unexpended Appropriations and Cumulative Results of Operations.

#### Net Costs

The Commission's total net cost of operations for fiscal year 2022 was \$95.1 million. This represents an increase of \$5.1 million from the Commission's net cost of operations of \$90.0 million in fiscal year 2021. The increase is mainly attributable to a general increase in costs related to large scale projects underway such as the new Brittany American Cemetery service area and Normandy Pointe du Hoc site master plan.

#### Budgetary Resources

The Consolidated Statement of Budgetary Resources provides information on how budgetary resources were made available to the Commission for the year and the status of these resources at fiscal year-end. For the 2022 fiscal year, the Commission had total budgetary resources of \$150.0 million, which represents a 9% decrease from fiscal year 2021 levels of \$164.7 million. Budget authority of \$87.7 million consisted of appropriations received. The Commission incurred obligations totaling \$93.2 million in fiscal year 2022 compared with fiscal year 2021 obligations incurred of \$105.0 million. The decrease was mainly due to completion of continued information technology modernization efforts undertaken by the Commission and the new service area at the Brittany American Cemetery. Net Outlays reflect the actual cash disbursed against previously established obligations. For fiscal year 2022, the Commission had net outlays of \$93.8 million, compared to \$91.7 million in net outlays in fiscal year 2021, an increase of 2%.

During fiscal year 2022, the world continued to experience the effects of the worst global pandemic in more than a century. While Congress provided stimulus funds to agencies to assist with the financial impact of coronavirus disease 2019 (Covid-19), the Commission did not receive any stimulus funds. The Commission has not experienced a significant financial impact during fiscal year 2022 responding to Covid-19.

#### Heritage Assets

Heritage assets are property, plant and equipment that are unique for one or more of the following reasons: historical or natural significance; cultural, educational, or artistic importance; or significant architectural characteristics.

Heritage assets are significant to the mission of the Commission, which is to design, construct, and maintain historical cemeteries and memorials. The Commission presents its heritage assets in three categories: cemeteries, federal memorials, and nonfederal memorials. Through September 30, 2022, the Commission had 26 cemeteries, 32 federal memorials and 8 nonfederal memorials. Presently, nearly 140,000 U.S. war dead and others are interred in these cemeteries. Commemorated individually by name on stone tablets at the cemeteries and federal memorials are over 94,000 war dead, whose remains were not recovered. The cemeteries and federal memorials encompass nearly 1,650 acres. This land is provided to the Commission through host nation agreements for permanent use as cemeteries and memorials.



## **Management's Discussion and Analysis** *Statements and Controls*

#### **Financial Statements and Limitations**

The Commission is required to obtain an independent audit of its financial statements under the Accountability of Tax Dollars Act of 2002. The Commission has selected Harper, Rains, Knight and Company to conduct its fiscal year 2022 financial audit.

The financial statements have been prepared to report the financial position and results of operations of the Commission, pursuant to the requirements of 31 U.S.C. 3515 (b). While the statements have been prepared from the books and records of the Commission in accordance with generally accepted accounting principles for federal entities and the formats prescribed by the Office of Management and Budget, the statements are in addition to the financial reports used to monitor and control budgetary resources, which are prepared from the same books and records. The statements should be read with the understanding that the Commission is a component of the U.S. Government, a sovereign entity.

#### Management Assurances: Systems, Controls, Legal Compliance

#### Federal Managers' Financial Integrity Act (FMFIA)

The Commission is cognizant of the importance of, and need for, management accountability and responsibility as the basis for quality and timeliness of program performance, mission accomplishment, productivity, cost-effectiveness, and compliance with applicable laws. It has taken management actions to ensure that the annual evaluation of these controls is performed in a conscientious and thorough manner according to Office of Management and Budget regulations and guidelines and in compliance with 31 U.S.C. 3512 (c), (d), commonly known as the Federal Managers' Financial Integrity Act (FMFIA). The objectives of the Commission's internal management control policies and procedures are to provide reasonable assurance that

- ★ obligations and costs are in compliance with applicable law;
- funds, property, and other assets are safeguarded against waste, loss, unauthorized use, and misappropriation;
- ★ revenue and expenditures applicable to agency operations are promptly recorded and accounted for; and
- ★ programs are efficiently and effectively carried out in accordance with applicable laws and management policy.

Based on its evaluation, the Commission concluded that there is reasonable assurance that its internal control over effectiveness and efficiency of operations as of September 30, 2022 was operating effectively and met the objectives of both Sections 2 and 4 of the FMFIA. The reasonable assurance concept recognizes that the cost of internal controls should not exceed the benefits expected to be derived and that the benefits reduce the risk of failing to achieve stated objectives.

#### Anti-Deficiency Act

The Anti-Deficiency Act prohibits federal employees from:

- making or authorizing an expenditure from, or creating or authorizing an obligation under, any appropriation or fund in excess of the amount available in the appropriation or fund unless authorized by law;
- ★ involving the government in any obligation to pay money before funds have been appropriated for that purpose, unless otherwise allowed by law;
- ★ accepting voluntary services for the United States, or employing personal services not authorized by law, except in cases of emergency involving the safety of human life or the protection of property; and
- ★ making obligation or expenditure in excess of an apportionment or reapportionment, or in excess of the amount permitted by agency regulations.

The agency implemented effective internal controls to track commitments, and ensured managers are knowledgeable about the current year's appropriations and budget to ensure compliance. The agency did not have any Anti-Deficiency Act violations during FY 2022.

## *Pay and Allowance System for Civilian Employees as provided in 5 U.S.C. Chapters 51-59*

The Pay and Allowance System for Civilian Employees requires employees to be paid at the appropriate rates established by law, including general pay increases. The Commission ensures that pay and allowances for agency employees are appropriately administered and executed in accordance with laws, regulations, and agency policies.

#### Prompt Payment Act

The Prompt Payment Act of 1982, as amended, provides government-wide guidelines for establishing due dates on commercial invoices and provides for interest payment on invoices paid late.

#### Government Charge Card Abuse Prevention Act

The Government Charge Card Abuse Prevention Act requires establishing and maintaining safeguards and internal controls for the charge card program.

The Commission assessed the charge card program as directed by the guidance provided in OMB Circular A-123 Appendix B, OMB Memorandum M-12-12 *Promoting Efficient Spending to Support Agency Operations*, and OMB Memorandum M-13-21 *Implementation of the Government Charge Card Abuse Prevention Act of 2012*. The agency continues to review and update its policies to help prevent improper payments and deter misuse of cards.

#### Federal Information Security Management Act of 2002, as amended by the Federal Information Security Modernization Act of 2014

The Federal Information Security Management Act of 2002 (FISMA 2002) requires each federal agency to establish and maintain an information security program for all nonnational security information and information systems. To further improve cybersecurity and clarify oversight responsibilities, Congress passed the Federal Information Security Modernization Act of 2014 (FISMA 2014). FISMA 2014 is intended to address the increasing sophistication of cybersecurity attacks, promote the use of automated security tools with the ability to continuously monitor and diagnose the security posture of federal agencies, and provide for improved oversight of federal agencies' information security programs.

The agency last submitted its FISMA report on October 31, 2022 in compliance with OMB Memorandum M-17-05, *Fiscal Year 2016-2017 Guidance on Federal Information Security and Privacy Management Requirements*. In its submission, the Commission reported significant improvements toward meeting the 2022 FISMA metrics. The agency continues to work towards strengthening its information security program.

#### Digital Accountability and Transparency (DATA) Act

The Digital Accountability and Transparency Act of 2014 is intended to make Federal spending data more accessible, searchable, and reliable. The U.S. Department of the Treasury (Treasury) and OMB are leading the government-wide implementation of the DATA Act.

The Commission was successful in uploading its data into the data broker by the reporting deadline. The agency has continued to review and reconcile its procurement and accounting data to ensure that we will successfully meet the quarterly filing requirements.

#### Accountability of Tax Dollars Act

ATDA requires the preparation of financial statements by the federal agencies that were exempted by the Chief Financial Officers Act of 1990. OMB Circular A-136, Financial Reporting Requirements, enables agencies to produce a consolidated Performance and Accountability Report or a separate Agency Financial Report. The Commission chose to produce an Agency Financial Report. This report meets the requirements of the Act.

The Commission's financial statements are audited each year. The Commission received an unmodified opinion for FY 2022 (see Independents Auditor's Report on page 16).

#### Future Effects, Risks, and Uncertainties

Changes in the rate of exchange for foreign currencies have a significant impact on the Commission's day-to-day operations. In order to insulate the Commission's annual appropriation against major changes in its purchasing power, legislation was enacted in 1988 (codified in 36 U.S.C. 2109) to establish a foreign currency fluctuation account in the U.S. Treasury. The Commission closely monitors fluctuations between the U.S. dollar and various foreign currencies as its budget is disproportionately affected by foreign currency fluctuation. Legislation was enacted which included "such sums as may be necessary" language for the Commission's fiscal year 2022 FCFA appropriation. This allows the Commission to preserve its purchasing power against a suddenly falling U.S. dollar against the euro. With this language the Commission will continue to estimate and report its FCFA requirements as it has in the past. However, when a need arises where the amount forecast by the Commission for this account is insufficient, the Commission will submit an adjusted estimate to the Office of Management and Budget, and then to the Congress.

Overall, by maintaining close scrutiny of the Commission's obligation status, as well as monitoring and distributing the Foreign Currency Fluctuation Account balance, the Commission reduces its overall future financial risk to continued operations.



Campaign Battle Map at Aisne-Marne American Cemetery, France.



## **Fiscal Year 2022** *Financial Statements and Notes*



#### **Independent Auditors' Report**

Chairman and Secretary American Battle Monuments Commission

#### **Report on the Audit of the Financial Statements**

#### **Opinion**

In accordance with the Accountability of Tax Dollars Act (ATDA), we have audited the financial statements of the American Battle Monuments Commission (ABMC). ABMC's financial statements comprise the consolidated balance sheets as of September 30, 2022, and 2021, and the related consolidated statements of net cost and changes in net position, and combined statements of budgetary resources for the fiscal years then ended, and the related notes to the financial statements.

In our opinion, ABMC's financial statements present fairly, in all material respects, ABMC's financial position as of September 30, 2022, and 2021, and its net cost of operations, changes in net position, and budgetary resources for the fiscal years then ended in accordance with accounting principles generally accepted in the United States of America.

#### **Basis for Opinion**

We conducted our audits in accordance with auditing standards generally accepted in the United States of America (GAAS) and the standards applicable to financial audits contained in *Government Auditing Standards*, issued by the Comptroller General of the United States and Office of Management and Budget (OMB) Bulletin No. 22-01, *Audit Requirements for Federal Financial Statements*. Our responsibilities under those standards and OMB Bulletin No. 22-01 are further described in the Auditors' Responsibilities for the Audit of the Financial Statements section of our report. We are required to be independent of ABMC and to meet our other ethical responsibilities, in accordance with the relevant ethical requirements relating to our audits. We believe that the audit evidence we have obtained is sufficient and appropriate to provide a basis for our audit opinion.

#### Responsibilities of Management for the Financial Statements

ABMC's management is responsible for the preparation and fair presentation of these financial statements in accordance with accounting principles generally accepted in the United States of America; preparing, measuring, and presenting the Required Supplementary Information (RSI) in accordance with accounting principles generally accepted in the United States of America; preparing and presenting other information included in documents containing the audited financial statements and auditors' report, and ensuring the consistency of that information with the audited financial statements and the RSI; and for the design, implementation, and maintenance of internal control relevant to the preparation and fair presentation of financial statements that are free from material misstatement, whether due to fraud or error.

#### Certified Public Accountants · Consultants · hrkcpa.com

1052 Highland Colony Parkway, Suite 100 Ridgeland, MS 39157 p: 601-605-0722 • f: 601-605-0733

700 12th Street NW, Suite 700 Washington, DC 20005 p: 202-558-5162 • f: 601-605-0733

#### Chairman and Secretary American Battle Monuments Commission (continued)

#### Auditors' Responsibilities for the Audit of the Financial Statements

Our objectives are to obtain reasonable assurance about whether the financial statements as a whole are free from material misstatement, whether due to fraud or error, and to issue an auditors' report that includes our opinion. Reasonable assurance is a high level of assurance but is not absolute assurance and therefore is not a guarantee that an audit conducted in accordance with GAAS will always detect a material misstatement or a material weakness when it exists. The risk of not detecting a material misstatement resulting from fraud is higher than for one resulting from error, as fraud may involve collusion, forgery, intentional omissions, misrepresentations, or the override of internal control. Misstatements are considered material if there is a substantial likelihood that, individually or in the aggregate, they would influence the judgment made by a reasonable user based on the financial statements.

In performing an audit in accordance with GAAS, *Government Auditing Standards*, and OMB Bulletin No. 22-01, we:

- Exercise professional judgment and maintain professional skepticism throughout the audit.
- Identify and assess the risks of material misstatement of the financial statements, whether due to fraud or error, and design and perform audit procedures responsive to those risks. Such procedures include examining, on a test basis, evidence regarding the amounts and disclosures in the financial statements.
- Obtain an understanding of internal control relevant to the audit in order to design audit procedures that are appropriate in the circumstances, but not for the purpose of expressing an opinion on the effectiveness of ABMC's internal control. Accordingly, no such opinion is expressed.
- Evaluate the appropriateness of accounting policies used and the reasonableness of significant accounting estimates made by management, as well as evaluate the overall presentation of the financial statements.
- Perform other procedures we consider necessary in the circumstances.

We are required to communicate with those charged with governance regarding, among other matters, the planned scope and timing of the audit, significant audit findings, and certain internal control–related matters that we identified during the audit.

#### **Required Supplementary Information**

Accounting principles generally accepted in the United States of America issued by the Federal Accounting Standards Advisory Board (FASAB) require that the information in the Management's Discussion and Analysis be presented to supplement the financial statements. Such information is the responsibility of management and, although not a part of the financial statements, is required by FASAB who considers this information to be an essential part of financial reporting for placing the financial statements in appropriate operational, economic, or historical context. We have applied certain limited procedures to the RSI in accordance with GAAS, which consisted of inquiries of management about the methods of preparing the RSI and comparing the information for consistency with management's responses to the auditors' inquiries, the financial statements, and other knowledge we obtained during the audit of the financial statements, in order to report omissions or material departures from FASAB guidelines, if any, identified by these limited procedures. We did not audit, and we do not express an opinion or provide any assurance on the RSI because the limited procedures we applied do not provide sufficient evidence to express an opinion or provide any assurance.

#### Chairman and Secretary American Battle Monuments Commission (continued)

#### **Other Information**

Our audits were conducted for the purpose of forming an opinion on ABMC's financial statements. The information in the Letter from the Secretary and Other Accompanying Information sections contain a wide range of information, some of which is not directly related to the financial statements. This information is presented for purposes of additional analysis and is not a required part of the financial statements or the RSI. Our opinion on the financial statements do not cover the other information, and we do not express an opinion or any form of assurance thereon. In connection with our audits of the financial statements, our responsibility is to read the other information and consider whether a material inconsistency exists between the other information and the financial statements, or the other information otherwise appears to me materially misstated. If, based on the work performed, we conclude that an uncorrected material misstatement of the other information exists, we are required to describe it in our report.

#### Other Reporting Required by Government Auditing Standards

#### Report on Internal Control over Financial Reporting

In planning and performing our audit of ABMC's financial statements as of and for the year ended September 30, 2022, in accordance with government auditing standards generally accepted in the United States of America (GAGAS), we considered ABMC's internal control relevant to the financial statement audit as a basis for designing audit procedures that are appropriate in the circumstances for the purpose of expressing our opinion on the financial statements, but not for the purpose of expressing an opinion on the effectiveness of ABMC's internal control over financial reporting. Accordingly, we do not express an opinion on the effectiveness of ABMC's internal control over financial reporting. We are required to report all deficiencies that are considered to be significant deficiencies or material weaknesses. We did not consider all internal controls relevant to operating objectives, such as those controls relevant to preparing performance information and ensuring efficient operations.

A *deficiency in internal control* exists when the design or operation of a control does not allow management or employees in the normal course of performing their assigned functions, to prevent, or detect and correct misstatements on a timely basis. A *material weakness* is a deficiency, or a combination of deficiencies, in internal control, such that there is a reasonable possibility that a material misstatement of the entity's financial statements will not be prevented, or detected and corrected on a timely basis. A *significant deficiency* is a deficiency, or a combination of deficiencies, in internal control that is less severe than a material weakness, yet important enough to merit attention by those charged with governance.

Our consideration of internal control over financial reporting was for the limited purpose described above, and was not designed to identify all deficiencies in internal control that might be material weaknesses or significant deficiencies or to express an opinion on the effectiveness of ABMC's internal control over financial reporting. Given these limitations, during our audit, we did not identify any deficiencies in internal control over financial reporting that we considered to be material weaknesses. However, material weaknesses and significant deficiencies may exist that have not been identified.

#### Chairman and Secretary American Battle Monuments Commission (continued)

#### Report on Internal Control over Financial Reporting (continued)

An entity's internal control over financial reporting is a process effected by those charged with governance, management, and other personnel, the objectives of which are to provide reasonable assurance that (1) transactions are properly recorded, processed, and summarized to permit the preparation of financial statements in accordance with accounting principles generally accepted in the United States of America, and assets are safeguarded against loss from unauthorized acquisition, use, or disposition, and (2) transactions are executed in accordance with provisions of applicable laws, including those governing the use of budget authority, regulations, contracts, and grant agreements, noncompliance with which could have a material effect on the financial statements. Because of its inherent limitations, internal control over financial reporting may not prevent, or detect and correct, misstatements due to fraud or error.

#### Report on Compliance with Laws, Regulations, Contracts, and Grant Agreements

As part of obtaining reasonable assurance about whether ABMC's financial statements are free from material misstatement, we performed tests of its compliance with selected provisions of applicable laws, regulations, contracts, and grant agreements, that have a direct effect on the determination of material amounts and disclosures in ABMC's financial statements, and to perform certain other limited procedures, but not for the purposes of expressing an opinion on ABMC's compliance with applicable laws, regulations, contracts, and grant agreements. Accordingly, we do not express such an opinion. We did not test compliance with all laws, regulations, contracts, and grant agreements applicable to ABMC. ABMC management is responsible for complying with laws, regulations, contracts, and grant agreements applicable to the entity.

Our tests of compliance with these selected provisions of applicable laws, regulations, and contracts, and grant agreements disclosed no instances of noncompliance for the year ended September 30, 2022, that would be reportable under *Government Auditing Standards* or OMB Bulletin No. 22-01. We caution that noncompliance may occur and not be detected by these tests.

#### Purpose of the Other Reporting Required by Government Auditing Standards

The purpose of the communication described in the Other Reporting Required by *Government Auditing Standards* is solely to describe the scope of our testing of internal control and compliance with selected provisions of applicable laws, regulations, contracts, and grant agreements, and the results of that testing, and not to provide an opinion on the effectiveness of ABMC's internal control or compliance. These reports are an integral part of an audit performed in accordance with *Government Auditing Standards* and OMB Bulletin No. 22-01 in considering the entity's internal control and compliance. Accordingly, these reports are not suitable for any other purpose.

Harpen Raine, Knight & Compony, F.A.

November 14, 2022 Washington, DC



## Consolidated Balance Sheets

#### As of September 30, 2022 and 2021 (in dollars)

	2022	2021
Assets:		
Intragovernmental:		
Fund balance with Treasury (Note 2)	\$ 100,402,921	\$ 106,592,597
Total intragovernmental	100,402,921	106,592,597
Cash and other monetary assets (Note 3)	100,764	5,220
Accounts receivable, net (Note 4)	15,329	18,525
General property and equipment, net (Note 5)	1,258,297	1,500,540
Other (Note 6)	617,695	705,611
Total Assets	\$ 102,395,006	\$ 108,822,493
Stewardship PP&E (Note 7)		
Liabilities (Note 17):		
Intragovernmental:		
Accounts payable	\$ 434,677	\$ 565,645
Other (Note 8)	216,930	362,999
Total intragovernmental	651,607	928,644
Accounts payable	5,617,960	4,252,533
Other (Note 8)	5,647,796	6,289,751
Total Liabilities	11,917,363	11,470,928
Net Position:		
Unexpended appropriations-All Other Funds	91,428,631	98,342,934
Cumulative results of operations-Funds from Dedicated Collections	1,716,906	2,019,790
Cumulative results of operations-All Other Funds	(2,667,894)	(3,011,159)
Total Net Position	\$ 90,477,643	\$ 97,351,565
Total liabilities and net position	\$ 102,395,006	\$ 108,822,493



## Consolidated Statements of Net Cost

For the Years Ended September 30, 2022 and 2021 (in dollars)

	2022	2021
Gross Program costs:		
Operations and Maintenance:		
Gross costs	\$ 95,303,393	\$ 90,302,513
Less: earned revenue	 238,169	 294,885
Net cost of operations	\$ 95,065,224	\$ 90,007,628



Consolidated Statements of Changes in Net Position

For the Years Ended September 30, 2022 and 2021

(in dollars)

	2022	2021
Unexpended Appropriations:		
Beginning Balance	\$ 98,342,934	\$ 102,925,934
Budgetary Financing Sources:		
Appropriations Received	87,500,000	84,100,000
Appropriations Used	(94,414,303)	(88,683,000)
Total Budgetary Financing Sources	(6,914,303)	(4,583,000)
Total Unexpended Appropriations	91,428,631	98,342,934
Cumulative Results from Operations:		
Beginning Balance (includes Funds from Dedicated Collections of \$2,019,790 in FY 2022 and \$2,694,076 in FY 2021 (Combined Totals) - (Note 16)	\$ (991,369)	\$ (194,769)
Budgetary Financing Sources:		
Appropriations used	94,414,303	88,683,000
Donations and forfeitures of cash and cash equivalents	202,615	32,231
Other Financing Sources (Non-Exchange):		
Imputed financing (Note 13)	488,687	495,797
Total Financing Sources (includes Funds from Dedicated Collections of \$202,615 in FY 2022 and \$32,232 in FY 2021 (Combined Totals) - (Note 16)	95,105,605	89,211,028
Net Cost of Operations (includes Funds from Dedicated Collections of \$505,499 in FY 2022 and \$706,518 in FY 2021 (Combined Totals) - (Note 16)	(95,065,224)	(90,007,628)
Net Change	40,381	(796,600)
Cumulative Results of Operations (includes Funds from Dedicated Collections of		
\$1,716,906 in FY 2022 and \$2,019,790 in FY 2021 (Combined Totals) - (Note 16)	(950,988)	(991,369)
Net Position	\$ 90,477,643	\$ 97,351,565



## Combined Statements of Budgetary Resources

For the Years Ended September 30, 2022 and 2021

(in dollars)

	2022	2021
Budgetary Resources:		
Unobligated balance from prior year budget authority, net (discretionary and mandatory)	\$ 62,265,302	\$ 80,541,424
Appropriations (discretionary and mandatory)	87,702,614	84,132,231
Total budgetary resources	\$ 149,967,916	\$ 164,673,655
Status of Budgetary Resources:		
New obligations and upward adjustments (Note 14)	\$ 93,215,758	\$ 105,002,942
Unobligated balance, end of year:		
Apportioned, unexpired accounts	55,572,732	58,483,976
Exempt from apportionment, unexpired accounts	1,179,426	1,186,737
Total unobligated balance, end of year (total)	56,752,158	59,670,713
Total budgetary resources	\$ 149,967,916	\$ 164,673,655
Outlays, Net:		
Outlays, net (total) (discretionary and mandatory)	93,796,746	91,658,560
Agency outlays, net (discretionary and mandatory)	\$ 93,796,746	\$ 91,658,560



### Notes to Consolidated Financial Statements For the Years Ended September 30, 2022 and 2021 (in dollars)

#### Note 1. Significant Accounting Policies

#### A. Basis of Presentation

The accompanying consolidated financial statements present the financial position, net cost of operations, changes in net position, and budgetary resources of the American Battle Monuments Commission (the Commission) in conformity with U.S. generally accepted accounting principles as used by the federal government. There are no intra-entity transactions to be eliminated. Certain assets, liabilities, and costs have been classified as intragovernmental throughout the financial statements and notes. Intragovernmental is defined as transactions made between two reporting entities within the federal government.

#### B. Reporting Entity and Funding Sources

The Commission is an independent agency within the executive branch of the federal government and was created by the Act for creation of the American Battle Monuments Commission, March 4, 1923, 67 P.L. 534; 42 Stat. 1509; 67 Cong. Ch. 283, the current provisions of which are now codified in 36 U.S.C. Chapter 21. The Commission's mission is to commemorate the sacrifices and achievements of U.S. armed forces where they have served overseas since April 6, 1917, the date of the United States entry into World War I, and at locations within the United States and North America when directed by the Congress. The Commission designs, administers, constructs, operates, and maintains 26 American military cemeteries and 32 federal memorials, monuments, and markers (herein collectively referred to as memorials). Four of the memorials are located in the United States while all of the cemeteries and the remaining memorials are located on foreign soil in 17 foreign countries, the Marianas, Midway Atoll and Gibraltar. The Commission is also responsible for maintaining 8 nonfederal memorials with funds received from the memorials' sponsors. The Commission is headquartered in Arlington, Virginia. Field operations are conducted through an office located in Paris, France.

The Commission also had responsibility for designing and constructing the National World War II Memorial located on the Mall in Washington, D.C. In accordance with 40 U.S.C. 8906(b), the Commission deposited funds into a separate Treasury account to offset the memorial's costs of perpetual maintenance. On November 1, 2004, the Commission signed an agreement with the National Park Service to formally transfer the National World War II Memorial to the Service for its future care and maintenance. The Commission is responsible for remaining funds residing in a trust fund in the U.S. Treasury to be used solely to benefit the World War II Memorial for other than routine maintenance expense.

Commission programs are funded primarily through appropriations available without fiscal year limitation (noyear). The Commission also administers several trust funds established to: (1) build memorials authorized by the Congress, but which are funded primarily by private contributions, commemorative coin sales proceeds, and investment earnings; and (2) maintain and repair certain nonfederal war memorials.

#### C. Basis of Accounting

The Commission's proprietary accounts (assets, liabilities, equity, revenue, and expenses) are maintained on the accrual basis, where appropriated funds are accounted for by appropriation year; operating expenses are recorded as incurred; and depreciation is taken on property, and equipment not otherwise classified as heritage assets. Commission budgetary accounts are maintained on a budgetary basis, which facilitates compliance with legal constraints and statutory funds control requirements. The functional budget classification is Veterans' Benefits and Services.

#### D. Fund Balance with Treasury

The Commission's cash receipts and disbursements are processed by the U.S. Treasury. Fund balances with Treasury are composed of appropriated general funds, appropriated foreign currency fluctuation funds, and trust funds. The Fund balance with Treasury is the aggregate amount for which the Commission is authorized to make expenditures and pay liabilities.

#### E. Foreign Currency

The Commission's overseas offices maintain accounts of foreign currencies to be used in making payments in foreign countries. Amounts are recorded at a standard budget rate in U.S. dollars and a gain or loss recognized when paid in foreign currency. Appropriated monies are transferred to/from the Commission's Foreign Currency Fluctuation Account to fund net currency gains/losses. Cash accounts in foreign currencies are reported at the U.S. dollar equivalent using the Treasury exchange rate in effect on the last day of the fiscal year.

#### F. Contributions and Revenue Recognition

The Commission recognizes unrestricted contributions or unconditional promises to give as revenue in the period of the initial pledge when sufficient verifiable evidence of the pledge exists. Conditional promises to give are recorded as revenue when the condition has been met. Unconditional promises to give may be temporarily restricted or permanently restricted. Temporarily restricted promises to give are released from restriction when the conditions have been met. Permanently restricted promises to give are recorded as revenue in the period donated; however, donors generally allow only the earned income to be used for general or specific purposes. Inkind contributions of goods and services are recognized at fair value by the Commission at the time the goods are received, or the services are performed. Multiyear contributions due over a period of time are discounted to their present value based upon the short-term Treasury interest rate.

#### G. Operating Materials and Supplies

The Commission has determined that operating materials and supplies located at its cemeteries are not significant amounts and that it is more cost beneficial to record them on the purchase method of accounting whereby items are expensed as purchased rather than when consumed. Consequently, the Commission reports no operating materials or supplies inventories.

#### H. General Property and Equipment

General property and equipment are composed of real and personal property. Related purchases exceeding \$50,000 are capitalized and depreciated on a straight-line basis over the useful life of the item, which for (1) personal property is considered to be 5 years, and (2) real property is considered to be 30 years. Purchases of general property and equipment of \$50,000 or less are expensed in the period of acquisition.

#### I. Heritage Assets

Heritage assets are assets possessing significant cultural, architectural, or aesthetic characteristics. The Commission considers its cemeteries and federal memorials, monuments, and markers acquired through purchase or donation to be non-collection heritage assets. Heritage assets acquired through purchase or donation are accounted for in the Commission's property records and are not presented in the balance sheet. Withdrawals of heritage assets are recorded upon formal agreement with recipients. Additional disclosure on individual heritage asset cemeteries and memorials are found in the Schedules of Heritage Assets presented as unaudited other information. Cemetery land is owned by the foreign countries in which cemeteries are located and is provided to the United States in perpetuity.

#### J. Employee Benefits

The Commission's civilian U.S. nationals hired after December 31, 1983 are covered by the Federal Employees' Retirement System (FERS), which was implemented on January 1, 1984. The Commission's civilian U.S. nationals hired on or before December 31, 1983, could elect to transfer to FERS or remain with the Civil Service Retirement System (CSRS). For FERS employees, the Commission withholds .80 percent of base pay and as employer contributes 16 percent of base pay to this retirement system. For Federal Insurance Contribution Act (FICA) tax and Medicare, the Commission withholds 6.2 percent from FERS employees' earnings. In addition, the Commission contributes 7.65 percent and remits the total amount to the Social Security Administration. The Commission withholds 7.00 percent of base pay plus 1.45 percent for Medicare from CSRS employees' earnings and as employer contributes 7.00 percent of base pay plus 1.45 percent for Medicare. These deductions are then remitted to the Office of Personnel Management (OPM) and the Social Security Administration. OPM is responsible for government wide reporting of FERS and CSRS assets, accumulated plan benefits, and unfunded liabilities.

On April 1, 1987, the federal government instituted the Thrift Saving Plan (TSP), a retirement savings and investment plan for employees covered by FERS and CSRS. The Commission contributes a minimum of 1 percent of FERS employees' base pay to TSP. For 2022, FERS employees could contribute up to \$20,500 (\$27,000 if at least age 50) on a tax-deferred basis to TSP, which the Commission matches up to 4 percent of base pay. For 2022, CSRS employees may also contribute up to \$20,500 (\$27,000 if at least age 50) on a tax-deferred basis; however, they receive no matching contribution from the Commission. Retirement and other benefits for the Commission's foreign national employees are paid by the Commission in accordance with the provisions of 10 host nation agreements negotiated by the U.S. Department of State.

Annual leave is accrued as earned, and the resulting unfunded liability is reduced as leave is taken. Separation pay is provided in certain countries according to host nation agreements. Separation pay is accrued as earned, and the resulting unfunded liability is reduced when paid to the foreign national leaving the employ of the Commission. Each year balances in the accrued separation pay and annual leave accounts are adjusted to reflect current pay rates. To the extent that current or prior year appropriations are not available to fund annual leave and separation pay, funding will be obtained from future financing resources. Sick leave and other types of unvested leave are expensed when incurred.

#### K. Program Costs

Program costs are broken out into two categories -"Intragovernmental" and "With the Public". Intragovernmental costs are costs the Commission incurs through contracting with other federal agencies for goods and/or services, such as rent paid to U.S. Department of State, payroll processing services received from the Interior Business Center (IBC), and costs for retirement and other benefits paid by OPM. With the Public costs are costs the Commission incurs through contracting with the private sector for goods or services, payments for employee salaries, depreciation, annual leave and other non-Federal entity expenses.

#### L. Use of Estimates

The preparation of financial statements requires management to make estimates and assumptions that affect the reported amount of assets and liabilities, as well as the disclosure of contingent assets and liabilities at the date of the financial statements, and the amount of revenues and expenses reported during the reporting period. Actual results could differ from those estimates.

#### Note 2. Fund Balance with Treasury

All undisbursed accounts balance with the U.S. Treasury, as reflected in the Commission's records, as of September 30, 2022 and 2021 are available and were as follows:

Status of Fund Balance with Treasury	2022	2021
Unobligated Balance: Available	\$ 55,572,732	\$ 58,483,976
Unavailable	1,179,426	1,186,737
Obligated Balance not yet Disbursed	43,751,527	46,927,104
Non-Budgetary FBWT	(100,764)	(5,220)
Total	\$ 100,402,921	\$ 106,592,597

#### Note 3. Cash and other Monetary Assets

Outside the United States, the Commission makes payments in U.S. and foreign currencies through imprest cash funds and Treasury-designated depository commercial bank accounts, which as of September 30, 2022 and 2021 were as follows:

	2022	2021		
Foreign Bank Accounts	\$ 100,764	\$	5,220	
	\$ 100,764	\$	5,220	

#### Note 4. Accounts Receivable

The gross balance of accounts receivable was \$15,329 and \$84,837 as of September 30, 2022 and September 30, 2021, respectively. The accounts receivable is primarily for employee debts which the Commission anticipates are fully collectible. These items may be reported to the Department of the Treasury, Treasury Offset Program if not collected within prescribed collection terms.

#### Note 5. General Property and Equipment

Non-capitalized assets, such as general property and equipment acquisitions with an aggregate cost basis of \$50,000 or less and all acquisitions of heritage assets, totaling \$913,355 were expensed by the Commission as of September 30, 2022. In comparison, \$1,349,133 was expensed as of September 30, 2021.

General property and equipment as of September 30, 2022 and 2021 is as follows:

		2022	2021	
Category	Cost	Accumulated Depreciation Net	Accumulated Cost Depreciation	Net
Buildings, Improvements, and Renovations	\$ 923,460	\$ 564,109 \$ 359,351	\$ 923,460 \$ 533,326 \$	390,134
Equipment	3,637,757	3,450,073 187,684	3,550,817 3,388,759	162,058
Leasehold Improvements	1,876,939	1,165,678 711,261	1,876,939 928,591	948,348
	\$ 6,438,156	\$ 5,179,860 \$ 1,258,296	\$ 6,351,216 \$ 4,850,676 \$	1,500,540

#### Note 6. Other Assets

Other assets as of September 30, 2022 and 2021 were as follows:

	 2022	2021
Prepaid Rent	\$ 617,695	\$ 705,611
Total Other Assets	\$ 617,695	\$ 705,611

#### Note 7. Heritage Assets

Heritage assets are significant to the mission of the Commission to design, construct, and maintain historical cemeteries and memorials. The Commission presents its heritage assets in three categories: cemeteries, federal memorials, and nonfederal memorials. Changes in heritage assets for fiscal year 2022 were as follows:

	Cemeteries	Federal Memorials	Non-Federal Memorials
Beginning of Year 10-1-21	26	32	8
Number Acquired, Fiscal Year 2022	-	-	-
Number Withdrawn, Fiscal Year 2022	-	-	-
As of 9-30-22	26	32	8

#### Note 8. Other Liabilities

Other liabilities as of September 30, 2022 and 2021 were as follows:

Intragovernmental Liabilities:	2022		 2021
Accrued Salaries and Benefits	\$ 216,930		\$ 362,999
	\$	216,930	\$ 362,999
Public Liabilities:		2022	 2021
Accrued Salaries and Benefits	\$	936,709	\$ 902,045
Unfunded Separation Pay Liability		222,047	279,262
Unfunded Deferred Rent Liability		1,668,223	2,089,423
Unfunded Annual Leave		2,820,817	 3,019,021
	\$	5,647,796	\$ 6,289,751

These liabilities are classified as current with the exception of deferred rent liability, of which \$410,205 is current.

Under a host nation agreement, the Commission's Italian employees earn separation pay for each year of service with the Commission. The Commission recognized an unfunded liability for separation pay for these employees of \$222,047 as of September 30, 2022, and \$279,262 as of September 30, 2021.

#### Note 9. Lease Agreements

The Commission has no capital leases. The Commission's Arlington, Virginia, Headquarters Office is rented under a 10year operating lease expiring in July 2027. In November 2017, the Commission's overseas office moved to leased office space in downtown Paris, France under a 9-year operating lease expiring in September 2025. Future minimum payments due on these operating leases as of September 30, 2022, are as follows:

Fiscal Year	
2023	\$ 2,613,864
2024	2,623,090
2025	2,632,594
2026	1,014,704
2027	826,388
After 5 Years	 -
Total	\$ 9,710,640

Lease payments for 20 living quarters leases for the benefit of the Commission's Office of Overseas Operations, are made through the International Cooperative Administrative Support Services (ICASS) program with the U.S. State Department. These leases are on a month-to-month basis and the Commission has no obligation for future payments associated with these leases.

As of September 30, 2022, rent expenses for all operating leases amounted to \$3,625,627. For September 30, 2021, rent expense for all operating leases was \$3,218,343.

#### Note 10. Reconciliation of Net Cost of Operations to Budget

The reconciliation, referred to as the Budget and Accrual Reconciliation (BAR), requires a reconciliation of the net outlays on a budgetary basis and the net cost of operations during the period.

		As of September 3 (in do		L		
		FY2022			FY2021	
	Intra- governmental	With the public	Total	Intra- governmental	With the public	Total
Net Cost	\$ 22,391,947	\$ 72,673,277	\$ 95,065,224	\$ 20,040,691	\$ 69,966,937	\$ 90,007,628
Components of Net Cost That Are Not Part of Net Outlays:						
Property, plant, and equipment depreciation	-	(358,869)	(358,869)	-	(313,532)	(313,532)
Property, plant, and equipment disposal & revaluation	-	3,579,955	3,579,955	-	8,734,398	8,734,398
Other	-	(3,563,215)	(3,563,215)	-	(8,705,113)	(8,705,113)
Increase/(decrease) in assets:						
Accounts receivable	-	(3,196)	(3,196)	-	(11,849)	(11,849)
Other assets	-	(87,916)	(87,916)	-	(4,435)	(4,435)
(Increase)/decrease in liabilities:						
Accounts payable	130,968	(1,365,428)	(1,234,460)	196,683	1,984,327	2,181,010
Salaries and benefits	146,070	(34,664)	111,406	(25,498)	113,531	88,033
Other liabilities (Unfunded leave, Unfunded FECA, Actuarial FECA)	(2,686,754)	3,363,373	676,619	138,796	103,707	242,503
Other financing sources:						
Federal employee retirement benefit costs paid by OPM and imputed to the agency	(488,688)		(488,688)	(495,797)	-	(495,797)
Total Components of Net Cost That Are Not Part of Net Outlays	(2,898,404)	1,530,040	(1,368,364)	(185,816)	1,901,034	1,715,218
Components of Net Outlays That Are Not Part of Net Cost:						
Acquisition of capital assets	-	99,886	99,886	-	(64,286)	(64,286)
Total Components of Net Outlays That Are Not Part of Net Cost	-	99,886	99,886		(64,286)	(64,286)
					· · · ·	
Net Outlays	\$ 19,493,543	\$ 74,303,203	\$ 93,796,746	\$ 19,854,875	\$ 71,803,685	\$ 91,658,560

#### Note 11. Fiduciary Activities and Net Assets

Fiduciary activities are the collection or receipt, and the management, protection, accounting, investment and disposition by the Federal Government of cash or other assets in which non-Federal individuals or entities have an ownership interest that the Federal Government must uphold.

Fiduciary cash and other assets are not assets of the Federal Government and accordingly are not recognized on the balance sheet.

The Scottish Widows Defined Benefit Scheme was established by a Trust Deed, which authorized the Commission to collect contributions on behalf of beneficiaries, foreign service national employees of the Commission's two cemeteries in England. Fiduciary assets as of September 30, 2022 and 2021 were as follows:

#### Schedule of Fiduciary Activity

	2022	2021
Investment earnings (losses)	\$ (277,026)	\$ 382,955
Increases (decreases) in fiduciary fund balances	(277,026)	382,955
Fiduciary net assets, beginning of year	3,198,049	2,815,094
Fiduciary net assets, end of year	\$ 2,921,023	\$ 3,198,049
Fiduciary Net Assets		
Fiduciary Assets	2022	2021
Investments	\$ 2,921,023	\$ 3,198,049
Total Fiduciary Assets	\$ 2,921,023	\$ 3,198,049

2022

2021

#### Note 12. Commitments and Contingencies

As of September 30, 2022, the Commission had commitments of \$36.5 million from undelivered orders as a result of open contracts and purchase orders, \$4.5 million of which was federal and \$32.0 million was non-federal. In comparison, the Commission had commitments of \$40.8 million from undelivered orders as a result of open contracts and purchase orders as of September 30, 2021, \$2.4 million of which was federal and \$38.4 million was non-federal. All commitments from undelivered orders are unpaid.

#### Note 13. Imputed Financing

The Commission imputes financing for retirement and other benefits paid by OPM. The Commission recognized these expenses and related imputed financing in its financial statements.

A portion of pension and other retirement benefits (ORB) expense is funded by an imputed financing source to recognize the amount of pension and ORB unfunded liabilities assumed by OPM. These costs are computed in accordance with cost factors provided by OPM. As of September 30, 2022, the Commission incurred \$2.58 million of pension and ORB costs, \$488,688 of which was imputed. For September 30, 2021, the Commission incurred \$2.51 million of pension and ORB costs, \$495,797 of which was imputed.

#### Note 14. New Obligations and Upward Adjustments

Direct and Reimbursable new obligations, by apportionment category, incurred as of September 30, 2022 and September 30, 2021 are:

Apportionment Categories of New Obligations and Upward Adjustments	2022	2021
Budgetary resources	\$ 149,967,916	\$ 164,673,655
Total outlays	93,796,746	91,658,560
Category A New Obligations and Upward Adjustments	3,685,376	5,622,673
Category B New Obligations and Upward Adjustments	89,316,013	98,712,261
Exempt from Apportionment	214,369	668,008
Total New Obligations and Upward Adjustments	\$ 93,215,758	\$ 105,002,942

#### Note 15. Budgetary Resource Comparisons to the Budget of the United States Government

Statement of Federal Financial Accounting Standards No. 7, "Accounting for Revenue and Other Financing Sources and Concepts for Reconciling Budgetary and Financial Accounting", calls for explanations of material differences between amounts reported in the Statement of Budgetary Resources and the actual balances published in the Budget of the United States Government (President's Budget). Information from the President's Budget and the Combined Statement of Budgetary Resources for the period ended September 30, 2021 is shown in the following tables. A reconciliation is not presented for the period ended September 30, 2022, since the President's Budget for this period has not been issued by Congress.

(Dollars in millions)	President's Budget FY 2021 actual as of 9/30/21	Statement of Budgetary Resources FY 2021 as of 9/30/21
Budgetary resources	\$166	\$165
Total obligations incurred	105	105
Total outlays	92	92

The differences between the President's 2021 budget and the Combined Statement of Budgetary Resources for 2021 are shown below:

(Dollars in millions)	Budgetary Resources	Obligations	Outlays
As reported on the Combined Statement of Budgetary Resources for FY 2021	\$165	\$105	\$92
Audit adjustments not included in the President's Budget (a)	1	-	-
As reported in the President's Budget for FY 2021	\$166	\$105	\$92

(a) Audit adjustments included in the Statement of Budgetary Resources were not included in the President's Budget.

#### Note 16. Funds from Dedicated Collections

The Commission had responsibility for designing and constructing the National World War II Memorial located on the Mall in Washington, DC. In accordance with 40 U.S.C 8906(b), the Commission deposited \$6.6 million into a separate Treasury account to offset the memorial's costs of perpetual maintenance. On November 1, 2004, the Commission signed an agreement with the National Park Service to formally transfer the National World War II Memorial to the Park Service for its future care and maintenance. The Commission is responsible for remaining funds residing in a trust fund in the U.S. Treasury to be used solely to benefit the World War II Memorial for other than routine maintenance expense.

Funds from dedicated collections balances as of September 30, 2022, were as follows:

		WWII		0.1		m . 1
	Men	norial Fund		Other		Total
Assets:						
Fund Balance with Treasury	\$	646,911	\$	1,315,722	\$	1,962,633
Total Assets	\$	646,911	\$	1,315,722	\$	1,962,633
Liabilities:						
Accounts Payable	\$	115,663	\$	130,064	\$	245,727
Total Liabilities	\$	115,663	\$	130,064	\$	245,727
Total Liabilities	Ψ	115,005	φ	130,004	φ	
Net Position:						
Cumulative Results of Operations	\$	531,248	\$	1,185,658	\$	1,716,906
Total Net Position	\$	531,248	\$	1,185,658	\$	1,716,906
Total Liabilities and Net Position	\$	646,911	\$	1,315,722	\$	1,962,633
Cumulative Results of Operations:						
Beginning Balances	\$	770,714	\$	1,249,076	\$	2,019,790
Total Financing Sources (Non-Exchange)		73,615		129,000		202,615
Net Cost of Operations		313,081		192,418		505,499
Cumulative Results of Operations:	\$	531,248	\$	1,185,658	\$	1,716,906
Unexpended Appropriations:						
Beginning Balance						
Total Budgetary Financing Resources		-		-		-
		-		-		-
Total Unexpended Appropriations		-		-		-
Net Position	\$	531,248	\$	1,185,658	\$	1,716,906

Funds from dedicated collections balances as of September 30, 2021, were as follows:

	Me	WWII morial Fund		Other		Total
Assets:	¢	1 00 6 0 40	<i>.</i>	1 00 ( 000	<i>•</i>	0 0 0 1 1 5 0
Fund Balance with Treasury	\$	1,096,840	\$	1,284,338	\$	2,381,178
Total Assets	\$	1,096,840	\$	1,284,338	\$	2,381,178
Liabilities:						
Accounts Payable	\$	326,126	\$	35,262	\$	361,388
Total Liabilities	\$	326,126	\$	35,262	\$	361,388
Net Position:						
Cumulative Results of Operations	\$	770,714	\$	1,249,076	\$	2,019,790
Total Net Position	\$	770,714	\$	1,249,076	\$	2,019,790
Total Liabilities and Net Position	\$	1,096,840	\$	1,284,338	\$	2,381,178
Cumulative Results of Operations:						
Beginning Balances	\$	1,225,680	\$	1,468,396	\$	2,694,076
Total Financing Sources (Non-Exchange)		7,402		24,830		32,232
Net Cost of Operations		462,368		244,150		706,518
Cumulative Results of Operations:	\$	770,714	\$	1,249,076	\$	2,019,790
Unexpended Appropriations:						
Beginning Balance		-		-		-
Total Budgetary Financing Resources		-		-		-
Total Unexpended Appropriations		-		-		_
Net Position	\$	770,714	\$	1,249,076	\$	2,019,790

In addition to the World War II Memorial, the Commission maintains other funds which consist of the following:

1-5 Field Artillery	3 <sup>rd</sup> Division Association	Lafayette Escadrille Memorial
147 <sup>th</sup> Engineer Monument	4 <sup>th</sup> Division Association	National Guard Association of the
90 <sup>th</sup> Infantry Division	507th Parachute Infantry Regiment	United States
1 <sup>st</sup> Division Memorial Association	5 <sup>th</sup> Division Association	Pointe Du Hoc
1 <sup>st</sup> Engineer Special Brigade	5 <sup>th</sup> Engineer Special Brigade	Society of American Military Engineers
29th Infantry Division Association	6 <sup>th</sup> Engineer Special Brigade	State of Missouri
2 <sup>nd</sup> Division Association	American Overseas Memorial Day	State of Tennessee
30th Infantry Division Association	Commemorative Fund	Subsidies Fund
316th Infantry Division Association	Commonwealth of Pennsylvania	Theodore Roosevelt Association
351st Bomb Group Monument	Flower Fund	Vietnam Veterans Plaque
381 <sup>st</sup> Bomb Group Monument	Generic Private Memorials	
398th Bomb Group Monument	Korean War Veterans Fund	

The federal government does not set aside assets to pay future benefits or other expenditures associated with funds from dedicated collections. The dedicated cash receipts collected from the public into the fund are deposited in the U.S. Treasury, which uses the cash for general government purposes. Treasury securities are issued to the Commission as evidence of its receipts. Treasury securities are an asset to the Commission and a liability to the U.S. Treasury. Because the Commission and the U.S. Treasury are both parts of the government, the assets and liability in the U.S. government-wide financial statements. Treasury securities provide the Commission with authority to draw upon the U. S. Treasury to make future expenditures. When the Commission requires redemption of these securities to make expenditures, the government finances those expenditures out of accumulated cash balances, by raising tax or other receipts, by borrowing from the public or repaying less debt, or by curtailing other expenditures. This is the same way that the government finances all other expenditures.

#### Note 17. Liabilities not covered by Budgetary Resources

#### A. Intragovernmental and Public Liabilities

Intragovernmental:       \$ 434,677       \$ 565,645         Other       216,930       362,999         Total Intragovernmental       651,607       928,644         Public:		 2022		2021	
Other       216,930       362,999         Total Intragovernmental       651,607       928,644         Public:       Accounts Payable       5,617,960       4,252,533         Unfunded Separation Pay       222,047       279,262         Unfunded Annual Leave       2,820,817       3,019,021         Unfunded Deferred Rent       1,668,223       2,089,423         Other       936,709       902,045         Total Liabilities       11,917,363       11,470,928         Total Liabilities Not Covered by Budgetary Resources       4,711,087       5,387,706         Total Liabilities Covered by Budgetary Resources       7,206,276       6,083,222	Intragovernmental:				
Total Intragovernmental       651,607       928,644         Public:       Accounts Payable       5,617,960       4,252,533         Unfunded Separation Pay       222,047       279,262         Unfunded Annual Leave       2,820,817       3,019,021         Unfunded Deferred Rent       1,668,223       2,089,423         Other       936,709       902,045         Total Liabilities       11,917,363       11,470,928         Total Liabilities Not Covered by Budgetary Resources       4,711,087       5,387,706         Total Liabilities Covered by Budgetary Resources       7,206,276       6,083,222	Accounts Payable	\$ 434,677	\$	565,645	
Public:       Accounts Payable       5,617,960       4,252,533         Unfunded Separation Pay       222,047       279,262         Unfunded Annual Leave       2,820,817       3,019,021         Unfunded Deferred Rent       1,668,223       2,089,423         Other       936,709       902,045         Total Liabilities       11,917,363       11,470,928	Other	216,930		362,999	
Accounts Payable       5,617,960       4,252,533         Unfunded Separation Pay       222,047       279,262         Unfunded Annual Leave       2,820,817       3,019,021         Unfunded Deferred Rent       1,668,223       2,089,423         Other       936,709       902,045         Total Liabilities       11,917,363       11,470,928         Total Liabilities Not Covered by Budgetary Resources       4,711,087       5,387,706         Total Liabilities Covered by Budgetary Resources       7,206,276       6,083,222	Total Intragovernmental	651,607		928,644	
Unfunded Separation Pay       222,047       279,262         Unfunded Annual Leave       2,820,817       3,019,021         Unfunded Deferred Rent       1,668,223       2,089,423         Other       936,709       902,045         Total Liabilities       11,917,363       11,470,928         Total Liabilities Not Covered by Budgetary Resources       4,711,087       5,387,706         Total Liabilities Covered by Budgetary Resources       7,206,276       6,083,222	Public:				
Unfunded Annual Leave2,820,8173,019,021Unfunded Deferred Rent1,668,2232,089,423Other936,709902,045Total Liabilities11,917,36311,470,928Total Liabilities Not Covered by Budgetary Resources4,711,0875,387,706Total Liabilities Covered by Budgetary Resources7,206,2766,083,222	Accounts Payable	5,617,960		4,252,533	
Unfunded Deferred Rent1,668,2232,089,423Other936,709902,045Total Liabilities11,917,36311,470,928Total Liabilities Not Covered by Budgetary Resources4,711,0875,387,706Total Liabilities Covered by Budgetary Resources7,206,2766,083,222	Unfunded Separation Pay	222,047		279,262	
Other936,709902,045Total Liabilities11,917,36311,470,928Total Liabilities Not Covered by Budgetary Resources4,711,0875,387,706Total Liabilities Covered by Budgetary Resources7,206,2766,083,222	Unfunded Annual Leave	2,820,817		3,019,021	
Total Liabilities11,917,36311,470,928Total Liabilities Not Covered by Budgetary Resources4,711,0875,387,706Total Liabilities Covered by Budgetary Resources7,206,2766,083,222	Unfunded Deferred Rent	1,668,223		2,089,423	
Total Liabilities Not Covered by Budgetary Resources4,711,0875,387,706Total Liabilities Covered by Budgetary Resources7,206,2766,083,222	Other	936,709		902,045	
Total Liabilities Covered by Budgetary Resources7,206,2766,083,222	Total Liabilities	11,917,363	]	11,470,928	
	Total Liabilities Not Covered by Budgetary Resources	4,711,087		5,387,706	
Total Liabilities         \$ 11,917,363         \$ 11,470,928	Total Liabilities Covered by Budgetary Resources	7,206,276		6,083,222	
	Total Liabilities	\$ 11,917,363	\$ 1	1,470,928	

#### B. Other Information

Liabilities not covered by Budgetary Resources:

Actuarial FECA Liability-The amount recorded by employer agencies for the actuarial present value of future Federal Employees' Compensation Act benefits provided to Federal employees or their beneficiaries as a result of work-related deaths, disability, or occupational disease.

Liability for Non-Entity Assets-The amount of non-entity assets held in a General Fund receipt account or other Treasury Account Symbol for transfer to other entities.

**Other Unfunded Employment Related Liability**-Amounts of unfunded employment related liabilities not otherwise classified above that will be funded by future years' budgetary resources. Include the unfunded liability for unemployment for Federal employees in this account.

**Unfunded Leave-**The amount recorded by an employer agency for unpaid leave earned that the employee is entitled to upon separation and that will be funded by future years' budgetary resources.

**Liabilities covered by Budgetary Resources:** Liabilities are considered covered by budgetary resources if they are to be funded by permanent indefinite appropriations, which have been enacted and signed into law and are available for use as of the balance sheet date, provided that the resources may be apportioned by OMB without further action by the Congress and without a contingency having to be met first. Examples are Accounts Payable, Disbursements in Transit, Accrued Funded Payroll and Leave, Withholdings Payable, and Employer Contributions and Payroll Taxes Payable.



## **Required Supplementary Information**

As of September 30, 2022 (Unaudited)

#### Maintenance, Repairs, and Improvements

The following unaudited information is required supplementary information on deferred maintenance and the condition of real property at Commission cemeteries and memorials:

Deferred maintenance is maintenance that was not performed when it should have been or was scheduled to be and that, therefore, is put off or delayed for a future period. Maintenance and repairs performed on real property consisting of land improvements, buildings, and memorials totaled \$7.8 million in fiscal year 2022 and \$1.9 million in fiscal year 2021. No deferred maintenance backlog existed as of September 30, 2022 and 2021.

In addition to condition assessment surveys, the Commission uses a Project Prioritization Methodology with a "plot area out" focus to identify current and future maintenance and repair projects at cemeteries and memorials in order to maintain real property in an acceptable condition. These surveys are reviewed and updated at least annually by the Commission's engineering staff. In addition, engineering projects identified improvements in cemetery irrigation, drainage, roads, parking areas, and buildings. As of September 30, 2022, the Commission has identified 1 maintenance, repair, and improvement project, with an estimated cost of \$250 thousand, scheduled to be performed in fiscal year 2023, subject to available funding.



Meticulous attention to detail demonstrated by a member of the ground crew at Saint-Mihiel American Cemetery, France.



Installing a new irrigation system at Somme American Cemetery, France.



# Schedule of Heritage Assets

26 Cemeteries

As of September 30, 2022 (Unaudited)

Name	<u>Location</u>	<u>Interred</u>	<u>Memorialized</u>	<u>Acres</u>	<u>War</u>
Aisne-Marne American Cemetery	Belleau (Aisne), France	2,289	1,060	42.5	WW I
Ardennes American Cemetery	Neupre, Belgium	5,197	463	90.5	WW II
Brittany American Cemetery	St. James (Manche), France	4,404	500	27.9	WW II
Brookwood American Cemetery	Brookwood, England	468	564	4.5	WW I
Cambridge American Cemetery	Cambridge, England	3,811	5,127	30.5	WW II
Clark Veterans Cemetery	Angeles City, Philippines	8,877	0	17.3	***
Corozal American Cemetery	Panama City, Panama	5,528	0	16.0	*
Epinal American Cemetery	Epinal (Vosges), France	5,251	424	48.6	WW II
Flanders Field American Cemetery	Waregem, Belgium	368	43	6.2	WW I
Florence American Cemetery	Florence, Italy	4,392	1,409	70.0	WW II
Henri-Chapelle American Cemetery	Henri-Chapelle, Belgium	7,985	450	57.0	WW II
Lafayette Escadrille Memorial Cemetery	Marnes-la-Coquette, France	51	3	11.1	****WWI
Lorraine American Cemetery	St. Avold (Moselle), France	10,481	444	113.5	WW II
Luxembourg American Cemetery	Luxembourg City, Luxembourg	5,072	371	50.5	WW II
Manila American Cemetery	Luzon, Philippines	16,978	36,286	152.0	WW II
Meuse-Argonne American Cemetery	Romagne (Meuse), France	14,246	954	130.5	WW I
Mexico City National Cemetery	Mexico City, Mexico	1,563	0	1.0	**
Netherlands American Cemetery	Margraten, Holland	8,289	1,722	65.5	WW II
Normandy American Cemetery	Colleville-sur-Mer, France	9,375	1,557	172.5	*****WW II
North Africa American Cemetery	Carthage, Tunisia	2,841	3,724	27.0	WW II
Oise-Aisne American Cemetery	Fere-en-Tardenois, France	6,012	241	36.5	WW I
Rhone American Cemetery	Draguignan, Var, France	852	294	12.5	WW II
St. Mihiel American Cemetery	Thiaucourt, Meurthe, France	4,153	284	40.5	WW I
Sicily-Rome American Cemetery	Nettuno, Italy	7,855	3,095	77.0	WW II
Somme American Cemetery	Bony (Aisne), France	1,844	333	14.3	WW I
Suresnes American Cemetery	Suresnes, France	1,560	974	7.5	WW I/II
Subtotal for Cemeteries		139,742	60,322	1,322.9	

\*Acquired by Executive Order as a result of the Panama Canal Treaty.

\*\*Acquired by Executive Order from the War Department.

\*\*\* Acquired by the Dignified Burial and Other Veterans' Benefits Improvement Act (Public Law 112-260).

\*\*\*\* Acquired from the Lafayette Escadrille Memorial Foundation as authorized by Public Law 114-227.

\*\*\*\*\* 1 individual from WWI interred at Normandy American Cemetery.



# Schedule of Heritage Assets

32 Federal Memorials, Monuments, and Markers

As of September 30, 2022 (Unaudited)

East Coast MemorialNew York City, NY4.6110.6WW IIHonolulu, MI28,8081.0WW II/Korean/ VietnamWest Coast MemorialSan Francisco, CA4131.3WW IIAudenarde MonumentAudenarde, Belgium4131.3WW IIBellicourt MonumentSt. Quentin, France66.4WW IBellicourt MonumentSt. Quentin, France66.4WW IICabanatuan MemorialLizon, Philipines66.4WW IICahantaun MemorialCantigny, France66.4WW IIChateau-Thierry, France66.4WW IIWIIChateau-Thierry, France66.4WW IIWIIChateau-Thierry, Bence66.4WW IIWIIChaumont, MarkerChaumont, France66.4WW IIDartmouth MonumentGuadalcanal66.0WW IIGuadalcanal MemorialGuadalcanal66.2WW IIGuadalcanal MemorialGuadalcanal66.2WW IIKorean War MonumentMitery, Belgium66.2WW IIMirine MonumentMoffaucon, France6109.6WW IIMortacon, France669.6WW IIMortacon, MonumentMoffaucon, France66WW IIMortacon, France66WW IIWIIMortacon, France66WW IIWIISaipan MonumentSt. Laurent-sur-Mer, France<		(Unaudi	ted)		1	1
Honolulu MemorialHonolulu, HI28.8081.0WW II/Korean/VictuanaWest Coast MemorialSan Francisco, CA4131.3WW IIBellicourt MonumentAudenarde, Belgium0.4WW IBellicourt MonumentSt. Quentin, France1.0WW IBrest Naval MonumentBrest, France1.0WW ICabanatuan MemorialLuzon, Philipines1.0WW IICabanatuan MemorialLuzon, Philipines1.0WW IICahingin MonumentChateau-Thierry, France0.4WW IChateau-Thierry MonumentChateau-Thierry, France1.0WW IIChaumont, France0.1WW IIWI IIChaumont, MarkerChaumont, France0.1WW IIGuadalcanal MemorialGuadalcanal0.5WW IIGuadalcanal MemorialGuadalcanal0.5WW IIGuadalcanal MemorialMidway Island1199.6WW IIMarine MonumentMortsecon, France19.6WW IIMontsec MonumentMolfaucon, France19.6WW IIMontsec MonumentMolfaucon, France19.6WW IIMontsec MonumentMolfaucon, France129.8WW IIMontsec MonumentSiapan, Northern Mariana Islands1WW IISatingo Surrender Tree11.0WW IISatingo Surrender Tree15.0WW IISatingo Surrender Tree15.0WW IISatingo Surrender Tree15.0WW IIS	<u>Name</u>	<b>Location</b>	<u>Interred</u>	<u>Memorialized</u>	<u>Acres</u>	<u>War</u>
New Coast MemorialSan Francisco, CAImage Cast MemorialVietnamMued ande MonumentAudenarde, Belgium4131.3WW IAudenarde MonumentSt. Quentin, FranceImage Cast MemorialNW IBrest Naval MonumentBrest, FranceImage Cast MemorialNW ICabanatuan MemorialIuxon, PhilipinesImage Cast MemorialNW ICahataur, Thierry MonumentCantigny, FranceImage Cast MemorialNW IChateaur, Thierry, MonumentChateaur, Thierry, FranceImage Cast MemorialNW IChataur, Thierry, MonumentGibraltarImage Cast MemorialNW IGibraltar Naval MonumentGibraltarImage Cast MemorialNW IGuadalcanal MemorialGuadalcanalImage Cast MemorialNW IGuadalcanal MemorialGuadalcanalImage Cast MemorialNW IGuadalcanal MemorialGuadalcanalImage Cast MemorialNW IMarine MonumentMyres, BelgiumImage Cast MemorialNW IMidway MonumentMidway IslandImage Cast MemorialNW IIMontfaucon MonumentMidway IslandImage Cast MemorialImage Cast MemorialNontfaucon MonumentSt. Laurent-sur-Mer, FranceImage Cast MemorialWW IIPapua MarkerPort Moresby, New GuinaImage Cast MemorialImage Cast MemorialNontfaucon MonumentSt. Laurent-sur-Mer, FranceImage Cast MemorialImage Cast MemorialSaipan MonumentSt. Laurent-sur-Mer, FranceImage Cast MemoriaImage Cast Memoria </td <td>East Coast Memorial</td> <td>New York City, NY</td> <td></td> <td>4,611</td> <td>0.8</td> <td>WW II</td>	East Coast Memorial	New York City, NY		4,611	0.8	WW II
West Coast MemorialSan Francisco, CA4131.3WW IIAudenarde MonumentAudenarde, Belgium0.4WW IBellicourt MonumentSt. Quentin, France1.0WW IBrest Naval MonumentBrest, France1.0WW ICabanatuan MemorialLuzon, Philipines0.4WW ICahantuan MemorialLuzon, Philipines0.4WW ICahantuan MemorialCantigny, France0.4WW IChateau-Thierry, MonumentChateau-Thierry, France0.4WW IDartmouth MonumentGibraltar0.1WW IIGibraltar Naval MonumentGibraltar0.1WW IIGuadalcanal MemorialGuadalcanal0.5WW IIGuadalcanal MemorialGuadalcanal0.5WW IIMarine MonumentBusan, Korea0.1WW IIMidway MonumentMidway Island0.2WW IIMontfaucon, France01.96WW IIMontfaucon, France00.6WW IIMontfaucon, France00.6WW IIMontfaucon, MonumentMidway Island0.1WW IIMontfaucon, France00.4WW IIPapa MarkerPort Moresby, New Guinea0WW IISaipan, Northern Mariana Islands0WW IISaipan, Northern Mariana Islands0.5WW IISaipan MonumentSainte Marie-du-Mont, France0.5WW IISouilly, France01.50WW IISouilly, Sainte Marie-du-Mont, Fr	Honolulu Memorial	Honolulu, HI		28,808	1.0	WW II/Korean/
Audenarde MonumentAudenarde, BelgiumImageIm						
Bellicourt MonumentSt. Quentin, FranceI.8WW IBrest Naval MonumentBrest, FranceI.0WW ICabanatuan MemorialLuzon, PhilipinesI.0WW ICantigny, FranceI.00.4WW ICantigny, FranceI.00.4WW IChateau-Thierry MonumentChatumont, FranceI.0WW IDartmouth MonumentDartmouth, United KingdomI.0WW IGibraltar Naval MonumentGibraltarI.0WW IGuadalcanal MemorialGuadalcanalI.0VW IGuadalcanal MemorialGuadalcanalI.0VW IKernmel MonumentYpres, BelgiumI.0I.0WW IMidway MonumentBusan, KoreaI.0WW IWIMidway MonumentMidway IslandI.0WW IWIMontfaucon, FranceI.0WW IWW IIWIMontfaucon, FranceI.0WW IWW IIWIMontfaucon, MonumentMontfaucon, FranceI.0WW IWIMontfaucon, FranceI.0WW IWW IIWIMontfaucon, FranceI.0WW IIWIWISoular MemorialWelfuigton, New ZealandI.0WW IIWISoular MemorialWelfuigton, New ZealandI.0WW IIWISoular MemorialSaipan, Northern Mariana IslandsI.0WW IISaitago Surrender TreeSantiago. CubaI.0WW IISoular MonumentSoular, FranceI.0I.0WW II <td< td=""><td></td><td>· ·</td><td></td><td>413</td><td>1.3</td><td>WW II</td></td<>		· ·		413	1.3	WW II
Brest Naval MonumentBrest, FranceImage: Cabing of the set of the					0.4	WW I
Cabanatuan MemorialLuzon, PhilipinesImage: MemorialWW IICantigny MonumentCantigny, FranceImage: Memorial0.4WW IChateau-Thierry, FranceImage: Memorial58.9WW IChaumont MarkerChaumont, FranceImage: MemorialWW IDartmouth MonumentDartmouth, United KingdomImage: MemorialWW IIGibraltar Xaval MonumentGibraltarImage: Memorial0.1WW IIGuadalcanalGuadalcanalImage: Memorial0.2WW IIGuadalcanal MemorialGuadalcanalImage: Memorial0.2WW IIKorean War MonumentBusan, KoreaImage: MemorialWIImage: MemorialMontfaucon MonumentMidway IslandImage: MemorialWW IIMontfaucon, FranceImage: MemorialWW IIImage: MemorialMontfaucon MonumentMontfaucon, FranceImage: MemorialWW IINew Zealand MemorialWellington, New ZealandImage: MemorialWW IIPapua MarkerPort Moresby, New GuineaImage: MemorialWW IIPapua MarkerSaipan, Northern Mariana IslandsImage: MemorialWW IISainan MonumentSaintago, CubaImage: MemorialImage: MemorialSouilly, FranceImage: MemorialImage: MemorialImage: MemorialSouilly, FranceImage: MemorialImage: MemorialImage: MemorialSouilly, FranceImage: MemorialImage: MemorialImage: MemorialSouilly, FranceImage: MemorialImage: Mem	Bellicourt Monument	St. Quentin, France			1.8	WW I
Cantigny MonumentCantigny, France0.4WW IChateau-Thierry, MonumentChateau-Thierry, France58.9WW IChaumont MarkerChaumont, FranceWW IWW IDartmouth MonumentDartmouth, United KingdomMW IWW IIGibraltar Naval MonumentGibraltarGuadalcanalMW IWW IIGuadalcanal MemorialGuadalcanalGuadalcanal0.5WW IIGuadalcanal MemorialGuadalcanalMW I0.2WW IKemmel MonumentYpres, Belgium0.2WW IWIKorean War MonumentBusan, KoreaMW IWIWIMidway MonumentMidway IslandMW IWIWIMontáucon MonumentMontfaucon, FranceMW IIWW IIMontsec MonumentThiaucourt, FranceMW IIWW IIPapua MarkerPort Moresby, New GuineaWW IIWW IIPapua MarkerPort Moresby, New GuineaWW IIWW IISaintago Surrender TreeSantigo, CubaIWW IISoully MarkerSoully, FranceIWW IWISoully MarkerSoully, FranceIWW IIWISuite Marie-du-Mont, FranceIMW IIWIWISuite MonumentSaine Marie-du-Mont, FranceIWW IIWISuite Marie-du-Mont, FranceIIWW IIWISuite Marie-du-Mont, FranceIIWW IIWISuite Marie-du-Mont, FranceIIWW IIWI <td>Brest Naval Monument</td> <td>Brest, France</td> <td></td> <td></td> <td>1.0</td> <td>WW I</td>	Brest Naval Monument	Brest, France			1.0	WW I
Chateau-Thierry MonumentChateau-Thierry, FranceIS8.9WW IChaumont MarkerChaumont, FranceIIWW IDartmouth MonumentDartmouth, United KingdomIIWW IIGibraltar Naval MonumentGibraltarGibraltarIIWW IIGuadalcanalGuadalcanalIIIWW IIGuadalcanal MemorialGuadalcanalIIIWW IIKemmel MonumentYpres, BelgiumIIIWW IIKoreanBusan, KoreaIIIWW IIMidway MonumentBilsan, KoreaIIIWW IIMidway MonumentMontfaucon, FranceIIWW IIMontfaucon MonumentMontfaucon, FranceIIWW IIMontsec MonumentWelligton, New ZealandIIWW IIPapua MarkerPort Moresby, New GuineaIIWW IIPapua MarkerSaipan, Northern Mariana IslandsIIWW IISaitago Surrender TreeSantago, CubaIIWW IISouilly, MarkerSouilly, FranceIIWW IISouilly MarkerSouilly, FranceIIWW IISuta MonumentSaitago, CubaIIWW IISuta MonumentSaitago, CubaIIWW IISuta MonumentSaitago, CubaIIWW IISuta MonumentSaitago, CubaIIWW IISuta Monumen	Cabanatuan Memorial	Luzon, Philipines				WW II
Chaumont MarkerChaumont, FranceImage: Marker instant	Cantigny Monument	Cantigny, France			0.4	WW I
Dartmouth MonumentDartmouth, United KingdomImage: Constant of the section of	Chateau-Thierry Monument	Chateau-Thierry, France			58.9	WW I
Gibraltar Naval MonumentGibraltarGibraltar0.1WW IGuadalcanalGuadalcanal0.5WW IIGuadalcanal MemorialGuadalcanal0.2WW IKemmel MonumentYpres, Belgium0.2WW IKorean War MonumentBusan, Korea19.6WW IMidway MonumentMidway Island19.6WW IMontfaucon MonumentMontfaucon, France9.6WW IMontfaucon MonumentMontfaucon, France9.6WW IMontsec MonumentThiaucourt, France47.5WW INew Zealand MemorialWellington, New Zealand129.8WW IIPapua MarkerPort Moresby, New Guinea29.8WW IISaipan MonumentSaipan, Northern Mariana Islands29.8WW IISaipan MonumentSaipan, Northern Mariana Islands5WW ISouilly MarkerSouilly, France15.0WW ISouilly MarkerSouilly, France00.5WW IISouilly MarkerSouilly, France00.5WW IIWy Iange MonumentSainte Marie-du-Mont, France00.5WW IISuill MarkerSouilly, France00.5WW IISuill MarkerSainte Marie-du-Mont, France00.5WW IIWy Iange MonumentSainte Marie-du-Mont, France0.5WW IISuill MarkerSainte Marie-du-Mont, France00.5WW IIWy Iange MonumentSainte Marie-du-Mont, France00.5<	Chaumont Marker	Chaumont, France				WW I
Guadalcanal MemorialGuadalcanalGuadalcanalI0.5WW IIKemmel MonumentYpres, BelgiumI0.2WW IKorean War MonumentBusan, KoreaII0.2WW IMarine Monument Belleau WoodAisne, FranceII199.6WW IMidway MonumentMidway IslandII9.6WW IMontfaucon MonumentMontfaucon, FranceI9.6WW IMontsec MonumentMontfaucon, FranceI9.6WW IMontsec MonumentMontfaucony, FranceI9.6WW IIPaua MarkerPort Moresby, New ZealandIIWI IIPapua MarkerPort Moresby, New GuineaI29.8WW IISaipan, Northern Mariana IslandsIIWW IISaintago, CubaISp AmericanSommepy MonumentSommepy, FranceIIWW IWW IISouilly MarkerSouilly, FranceIIWW ISouilly MarkerSouilly, FranceIIWW ISouilly ArkerSouilly, FranceIIWW IWy IIIIWW IIWestern Naval Task Force MarkerCasablanca, MoroccoIIWW IIWat I Amphibious Force MarkerDartmouth, United KingdomIIWW IIWat I Amphibious Force MarkerDartmouth, United KingdomIIWW IIWorld War I MemorialWashington, DCIIWW IISubtota	Dartmouth Monument	Dartmouth, United Kingdom				WW II
Kemmel MonumentYpres, BelgiumImage: Memory MonumentNoreaNoreaKorean War MonumentBusan, KoreaImage: Memory MonumentKoreanMarine Monument Belleau WoodAisne, FranceImage: Memory MonumentNull Midway IslandImage: Memory MonumentMidway MonumentMidway IslandImage: Memory MonumentMontfaucon, FranceImage: Memory MonumentYet Mit Memory MonumentMontfaucon MonumentMontfaucon, FranceImage: Memory MonumentYet Memory MonumentYet Memory MonumentMontsec MonumentThiaucourt, FranceImage: Memory MonumentYet Memory MonumentYet Memory MonumentNew Zealand MemorialWellington, New ZealandImage: Memory MonumentWell Image: Memory MonumentWell Image: Memory MonumentPort Moresby, New GuineaImage: Memory MonumentSt. Laurent-sur-Mer, FranceImage: Memory MonumentWell Image: Memory MonumentSaipan, Northern Mariana IslandsImage: Memory MonumentSommepy, FranceImage: Memory MonumentSommepy, FranceImage: Memory MonumentSouilly, FranceImage: Memory MonumentSouilly, FranceImage: Memory Mominy Memory Memory MonumentImage: Memory MonumentImage: Memory MonumentSouilly, FranceImage: Memory MarkerImage: Memory MonumentImage: Memory MonumentImage: Memory	Gibraltar Naval Monument	Gibraltar			0.1	WW I
Korean War MonumentBusan, KoreaImage: Constraint of the second sec	Guadalcanal Memorial	Guadalcanal			0.5	WW II
Marine Monument Belleau WoodAisne, FranceImage: Mode of the section of the se	Kemmel Monument	Ypres, Belgium			0.2	WW I
Midway MonumentMidway IslandIIWW IIMontfaucon, MonumentMontfaucon, FranceII9.6WW IMontsec MonumentThiaucourt, FranceII47.5WW INew Zealand MemorialWellington, New ZealandIVW IIWW IIPapua MarkerPort Moresby, New GuineaI29.8WW IIPointe du Hoc Ranger MonumentSt. Laurent-sur-Mer, FranceI29.8WW IISaipan, Northern Mariana IslandsIIWW IIWI ISantiago Surrender TreeSantiago, CubaIIWW IISouilly, MarkerSouilly, FranceIIWW ISouilly MarkerSouilly, FranceIIWW ITours, MonumentSainet Marie-du-Mont, FranceI0.5WW IUtah Beach MonumentSainte Marie-du-Mont, FranceI0.5WW IIWestern Naval Task Force MarkerDartmouth, United KingdomIIWW IIBattle of the Bulge MemorialBastogne, BelgiumIIWW IIWorld War I MemorialWashington, DCI33,832368.9ISubtotal for CemeteriesI139,74260,3221,32.9I	Korean War Monument	Busan, Korea				Korean
Montfaucon MonumentMontfaucon, France9.6WW IMontsec MonumentThiaucourt, France47.5WW INew Zealand MemorialWellington, New ZealandWW IIWW IIPapua MarkerPort Moresby, New GuineaWW IIWW IIPointe du Hoc Ranger MonumentSt. Laurent-sur-Mer, France29.8WW IISaipan MonumentSaipan, Northern Mariana IslandsWW IIWW IISantiago Surrender TreeSantiago, CubaWW ISp AmericanSommepy MonumentSommepy, FranceIWW IWW ISouilly MarkerSouilly, FranceWW IWW ITours MonumentSainte Marie-du-Mont, France0.5WW IWestern Naval Task Force MarkerCasablanca, MoroccoIWW IIXI Amphibious Force MarkerDartmouth, United KingdomWW IIWWIIWorld War I MemorialWashington, DCWWIWWISubtotal for MemorialsI139,74260,3221,322.9	Marine Monument Belleau Wood	Aisne, France			199.6	WW I
Montsec MonumentThiaucourt, FranceImage: Montsec Monument47.5WW INew Zealand MemorialWellington, New ZealandImage: Montsec MonumentWW IIWW IIPapua MarkerPort Moresby, New GuineaImage: MonumentWW IIWW IIPointe du Hoc Ranger MonumentSt. Laurent-sur-Mer, FranceImage: Monument29.8WW IISaipan MonumentSaipan, Northern Mariana IslandsImage: MonumentWW IIWW IISantiago Surrender TreeSantiago, CubaImage: MonumentSp AmericanSommepy MonumentSommepy, FranceImage: MonumentWW ISouilly MarkerSouilly, FranceImage: MonumentWW ITours MonumentTours, FranceImage: MonumentImage: MonumentVestern Naval Task Force MarkerCasablanca, MoroccoImage: MonumentImage: MonumentXI Amphibious Force MarkerDartmouth, United KingdomImage: MonumentImage: MonumentWorld War I MemorialWashington, DCImage: MonumentImage: MonumentSubtotal for CemeteriesImage: Monument139,74260,3221,322.9	Midway Monument	Midway Island				WW II
New Zealand MemorialWellington, New ZealandImage: Constraint of the subscription of the subs	Montfaucon Monument	Montfaucon, France			9.6	WW I
Papua MarkerPort Moresby, New GuineaImage: Constraint of the subscript of	Montsec Monument	Thiaucourt, France			47.5	WW I
Pointe du Hoc Ranger MonumentSt. Laurent-sur-Mer, FranceImage: Constant of the set of t	New Zealand Memorial	Wellington, New Zealand				WW II
Saipan MonumentSaipan, Northern Mariana IslandsImage: MonumentWW IISantiago Surrender TreeSantiago, CubaImage: MonumentSp AmericanSommepy MonumentSommepy, FranceImage: MonumentImage: MonumentSp AmericanSouilly MarkerSouilly, FranceImage: MonumentWW IWW ITours MonumentTours, FranceImage: Monument0.5WW IUtah Beach MonumentSainte Marie-du-Mont, FranceImage: MonumentImage: MonumentWW IIWestern Naval Task Force MarkerCasablanca, MoroccoImage: MonumentWW IIImage: MonumentXI Amphibious Force MarkerDartmouth, United KingdomImage: MonumentWW IIImage: MonumentBattle of the Bulge MemorialBastogne, BelgiumImage: MonumentWW IIImage: MonumentWorld War I MemorialWashington, DCImage: MonumentImage: MonumentImage: MonumentSubtotal for CemeteriesImage: MonumentImage: MonumentImage: MonumentImag	Papua Marker	Port Moresby, New Guinea				WW II
Santiago Surrender TreeSantiago, CubaImage: Section of the subscript of th	Pointe du Hoc Ranger Monument	St. Laurent-sur-Mer, France			29.8	WW II
Sommepy MonumentSommepy, FranceImage: Sommepy MonumentSommepy, FranceSouilly MarkerSouilly, FranceImage: Souilly, FranceImage: Souilly MarkerTours MonumentTours, FranceImage: Souilly Marker0.5Utah Beach MonumentSainte Marie-du-Mont, FranceImage: Souilly MarkerImage: Souilly MarkerWestern Naval Task Force MarkerCasablanca, MoroccoImage: Souilly MarkerImage: Souilly MarkerXI Amphibious Force MarkerDartmouth, United KingdomImage: Souilly MarkerImage: Souilly MarkerBattle of the Bulge MemorialBastogne, BelgiumImage: Souilly MarkerImage: Souilly MarkerWorld War I MemorialWashington, DCImage: Souilly MarkerImage: Souilly MarkerSubtotal for CemeteriesImage: Souilly MarkerImage: Souilly MarkerImage: Souilly MarkerImage: Souilly MarkerImage: Souilly MarkerImage: Souilly MarkerImage: Souilly MarkerSubtotal for CemeteriesImage: Souilly MarkerImage: Souilly MarkerImage: Souilly MarkerImage: Souilly MarkerImage: Souilly MarkerImage: Souilly MarkerImage: Souilly MarkerSubtotal for CemeteriesImage: Souilly MarkerImage: Souilly MarkerImage: Souilly MarkerImage: Souilly MarkerImage: Souilly MarkerImage: Souilly MarkerImage: Souilly MarkerSubtotal for CemeteriesImage: Souilly MarkerImage: Souilly MarkerImage: Souilly MarkerImage: Subtotal for CemeteriesImage: Souilly MarkerImage: Souilly MarkerImage: Souilly Marker	Saipan Monument	Saipan, Northern Mariana Islands				WW II
Souilly MarkerSouilly, FranceImage: Constraint of the state of	Santiago Surrender Tree	Santiago, Cuba				Sp American
Tours MonumentTours, FranceImage: Constraint of the subscript of the subsc	Sommepy Monument	Sommepy, France			15.0	WW I
Utah Beach MonumentSainte Marie-du-Mont, FranceImage: Comparison of the Marie Ma	Souilly Marker	Souilly, France				WW I
Western Naval Task Force MarkerCasablanca, MoroccoImage: Casablanca, MoroccoIm	Tours Monument	Tours, France			0.5	WWI
XI Amphibious Force MarkerDartmouth, United KingdomImage: Comparison of the Bulge MemorialDartmouth, United KingdomImage: Comparison of the Bulge MemorialWW IIBattle of the Bulge MemorialBastogne, BelgiumImage: Comparison of the Bulge MemorialWW IIWW IIWorld War I MemorialWashington, DCImage: Comparison of the Bulge MemorialWW IWW IISubtotal for Memorials033,832368.9Image: Comparison of the Bulge MemorialImage: Comparison of the Bulge MemorialSubtotal for CemeteriesImage: Comparison of the Bulge MemorialImage: Comparison of the Bulge MemorialImage: Comparison of the Bulge MemorialImage: Comparison of the Bulge MemorialSubtotal for CemeteriesImage: Comparison of the Bulge MemorialImage: Comparison of the Bul	Utah Beach Monument	Sainte Marie-du-Mont, France			0.5	WW II
Battle of the Bulge MemorialBastogne, BelgiumImage: Constraint of the Bulge MemorialWWIIWorld War I MemorialWashington, DCImage: Constraint of the Bulge MemorialWWISubtotal for Memorials033,832368.9Subtotal for Cemeteries139,74260,3221,322.9	Western Naval Task Force Marker	Casablanca, Morocco				WW II
World War I MemorialWashington, DCWWISubtotal for Memorials033,832368.9Subtotal for Cemeteries139,74260,3221,322.9	XI Amphibious Force Marker	Dartmouth, United Kingdom				WW II
Subtotal for Memorials         0         33,832         368.9           Subtotal for Cemeteries         139,742         60,322         1,322.9	Battle of the Bulge Memorial	Bastogne, Belgium				WWII
Subtotal for Cemeteries         139,742         60,322         1,322.9	World War I Memorial	Washington, DC				WWI
	Subtotal for Memorials		0	33,832	368.9	
Grand Total 139,742 94,154 1,691.8	Subtotal for Cemeteries		139,742	60,322	1,322.9	
	Grand Total		139,742	94,154	1,691.8	



# Schedule of Heritage Assets 8 Nonfederal Memorials As of September 30, 2022

(Unaudited)

Name	Location	<u>War</u>
29th Infantry Division Memorial	Vierville-sur-Mer, France	WW II
30th Infantry Division Memorial	Mortain, France	WW II
6th Engineering Special Brigade Memorial	Vierville-sur-Mer, France	WW II
351st Bomb Group Memorial	Oundle, England	WW II
147th Engineer Battalion Monument	Englesqueville-la-Percee, France	WW II
507th Parachute Infantry Regiment Memorial	Amfreville, France	WW II
398th Bomb Group Memorial	Herdfordshire, England	WW II
381st Bomb Group Monument	Ridgewell, England	WW II



## **Other Accompanying Information**

#### Summary of Financial Statement Audit and Management Assurances

Table 1: Summary of Financial Statement Audit								
Audit Opinion: Unmodified	Audit Opinion: Unmodified							
Restatement: No								
BeginningEndingMaterial WeaknessesBalanceNewResolvedConsolidatedBalance								
Total Material Weaknesses	0	0	0	0	0			

Table 2: Summary of Management Assurances								
Effectiveness of Internal Control over Financial Reporting (FMFIA § 2)								
Statement of Assurance: Unmodified								
BeginningEndingMaterial WeaknessesBalanceNewResolvedConsolidatedReassesedBalanceBalance								
Total Material Weaknesses	0	0	0	0	0	0		

Effectiveness of Internal Control over Operations (FMFIA § 2)								
Statement of Assurance: Unmodified								
Material Weaknesses	Beginning Material WeaknessesBeginning BalanceResolvedConsolidatedEnding Reassesed							
Total Material Weaknesses     0     0     0     0     0								

Compliance with Federal Financial Management System Requirements (FMFIA § 4)							
Statement of Assurance: Unmodified <sup>1</sup>							
Beginning Non-ComplianceBeginning BalanceEndingNewResolvedConsolidatedReassesedBalanceNewResolvedConsolidated							
InterpretationInterpretationInterpretationInterpretation0000Interpretation0000							

<sup>1</sup> The Commission uses a federal shared services provider, the Department of Interior's (DOI), Interior Business Center (IBC), for financial systems.

#### **Payment Integrity**

The information presented in this report complies with guidance provided in the *Improper Payments Information Act of 2002* (IPIA) as amended by the *Improper Payments Elimination and Recovery Act of 2010* (IPERA) and the *Improper Payments Elimination and Recovery Act of 2010* (IPERA) and the *Improper Payments Elimination and Recovery Improvement Act of 2012* (IPERIA), Office of Management and Budget (OMB) Circular A-136, and Appendix C of OMB Circular A-123, M-15-02, *Requirements for Effective Estimation and Remediation of Improper Payments*.

The guidance requires agencies to assess every Federal program and dollar for improper payment risk, measure the accuracy of payments annually, and initiate program improvements to ensure payment errors are reduced. On November 20, 2009, *Executive Order 13520 – Reducing Improper Payments and Eliminating Waste in Federal Programs*, was issued for the purpose of intensifying efforts to eliminate payment error, waste, fraud, and abuse in the major programs administered by the Federal government, while continuing to ensure that the right people receive the right payment for the right reason at the right time. The supporting website, <u>https://paymentaccuracy.gov/</u>, contains the following information.

- Current and historical rates and amounts of improper payments for Federal agencies.
- Why improper payments occur.
- What agencies are doing to reduce and recover improper payments.

#### **Program Review**

The ABMC has only one program for budget purposes. The FY 2022 appropriated funding for the program is \$87.5 million in appropriations. All of the agency's transactions are for employee payroll and benefits, intra-governmental and non-Federal transactions.

The ABMC does not maintain its own financial management system, but uses a shared service provider to process all accounting transactions to include payroll and benefits. The IBC is subject to external audit in accordance with the Standards for Attestation Engagements (SSAE) 18, *Attestation Standards: Clarification and Recodification*. The OCFO examines the SSAE 18 audit results annually to determine if the shared service provider's internal controls are operating effectively and evaluates the internal controls required to supplement the shared service provider's controls as outlined in the SSAE 18.

Intra-governmental transactions, accounts payables, and payments to agency employees are reviewed as part of the agency's internal control program under OMB Circular A-123, Appendix A, *Internal Control over Financial Reporting* and Appendix C, *Requirements for Effective Estimation and Remediation of Improper Payments*.

Based on OMB Circular A-123, Appendix C, Part I.A.9 Step 1, all programs and activities were reviewed to identify those that were susceptible to significant improper payments. For FY 2022 the ABMC non-Federal payments were \$34.5 million (vendor disbursements and non-federal accounts payable) and payroll was \$38.9 million for a combined total of \$73.4 million. IPERA defines "significant" as either (1) improper payments that exceed both \$10 million and 1.5 percent of program disbursements; or (2) improper payments in excess of \$100 million. Significant improper payments in ABMC's program needed to exceed both \$11 million (1.5 percent improper payment rate) and \$10 million of all non-Federal payments and payments to Federal employees. The improper payments identified by ABMC in FY 2022 are beneath the defined thresholds for significant improper payment reporting.

In addition, the following risk factors, likely to contribute to improper payments, were applied to ABMC's appropriated funds.

- 1. Any new programs or activity in the agency.
- 2. Complexity of the activity with respect to correct payment amounts.
- 3. Volume of payments made annually.
- 4. Whether payment decisions were made outside the agency.
- 5. Recent major changes in activity funding, authority, practice or procedures.
- 6. Level, experience, and quality of training for personnel responsible for certifying that payments are accurate.
- 7. Inherent risks of improper payments due to the nature of agency operations.
- 8. Significant deficiencies in the audit reports.
- 9. Results from prior improper payment work.

#### **Improper Payments Strategy**

The IPERA Act of 2010 requires agencies to conduct payment recapture audits with respect to each program and activity of the agency that expends \$1 million or more annually, if conducting such audits would be cost-effective. The ABMC addresses proper management of payments by:

- preventing payment errors through documented processes and internal controls;
- · detecting overpayment and underpayments through control testing; and
- establishing a process with the U.S. Treasury (Treasury Offset Program) to recapture overpayments when identified.

#### Do Not Pay (DNP) Initiative

The OCFO reviews the System for Award Management (SAM) database prior to each acquisition award to ensure the vendor is registered to do business with the Federal government. For post award payments, the IBC sends the weekly payee file to the Treasury's DNP Business Center for continuous monitoring. The data sources currently used are listed below.

- Death Master File (DMF).
- Systems for Awards Management-Exclusion Records Private.
- List of Excluded Individuals/Entities (LEIE).
- System for Award Management (SAM) Entity Registration Records, Private.

	Number of payments reviewed for improper payments	Dollars of payments reviewed for improper payments	Number of payments stopped	Dollars of payments stopped	Number of improper payments reviewed and not stopped	Dollars of improper payments reviewed and not stopped
Reviews with the DMF only	All agency payments submitted to shared service provider	\$33.6M <sup>2</sup>	0	0	0	0
Reviews with all other databases <sup>3</sup>	All agency payments submitted to shared service provider	\$33.6M	0	0	0	0

<sup>2</sup> \$33.6M was cash disbursements paid to non-Federal vendors. Any resulting matches are provided to the OCFO for determination of payment.

<sup>3</sup> Databases are 1) Systems for Awards Management-Exclusion Records – Private; 2) List of Excluded Individuals/Entities (LEIE); and 3) System for Award Management (SAM) Entity Registration Records, Private.

#### **Recapture of Improper Payments Reporting**

The IPERA Act of 2010 replaced the recovery auditing program contained in the National Defense Authorization Act of 2002. It requires agencies to conduct recovery audits with respect to each program and activity of the agency that expends \$1 million or more annually, if conducting such audits would be cost-effective.

Once the OCFO has identified an improper payment with a non-Federal vendor, it is ABMC's policy to aggressively correct the improper payment. Upon research and analysis of supporting documentation the vendor is contacted for resolution (underpayment to the agency). If it is an ongoing contract, the OCFO will offset the amount to be recovered on the next billing. For all other contracts the vendor is contacted and a receivable is established for collection. If the vendor does not provide payment the debt is entered into the Treasury Offset Program. If an improper payment is identified as an overpayment to the ABMC the vendor is promptly paid.

The table below summarizes improper payments (in millions) identified during FY 2022.

Reason for Improper Payment	Overpayment	Underpayment	Total Amount Overpayment Recaptured	Total Amount Underpayment Paid
Failure to verify vendor invoice amount	\$0	\$0	\$0	\$0
Administrative processing	0	0	0	0
Total	\$0	\$0	\$0	\$0

The following table summarizes cumulative improper payments (in millions) through FY 2022.

Reason for Improper Payment	Overpayment	Underpayment	Total Amount Overpayment Recaptured	Total Amount Underpayment Paid
Failure to verify vendor invoice amount	\$0	\$0	\$0	\$0
Administrative processing	0	0	0	0
Total	\$0	\$0	\$0	\$0

The recovery rate of employee overpayments is expected to be between 40 percent and 50 percent and a recovery rate of 100 percent is expected for employee underpayments for FY 2023.

#### Fraud Reduction

OMB Circular A-123 and the GAO Green Book calls for agencies to adhere to leading practices for managing fraud risk. Standards now require agencies to take a closer look at fraud risks (GAO principle 8 shown below) and identify fraud risk factors and programs with increased susceptibility for fraud.

	Control environment	Risk assessment	Control activities	Information & communication	Monitoring activities
2	<ul> <li>Demonstrates commitment to integrity and ethical values</li> <li>Exercises oversight responsibilities</li> <li>Establishes structure, authority, and responsibility</li> </ul>	<ol> <li>Defines objectives and risk tolerances</li> <li>Identifies, analyzes, and responds to risk</li> <li>Assesses fraud risk</li> <li>Identifies and analyzes and responds to change</li> </ol>	<ul> <li>10. Designs control activities</li> <li>11. Selects and develops general controls for the system</li> <li>12. Deploys and implements control activities</li> </ul>	<ul><li>13. Uses relevant, quality information</li><li>14. Communicates internally</li><li>15. Communicates externally</li></ul>	<ul><li>16. Performs ongoing monitoring activities</li><li>17. Evaluates issues and remediates deficiencies</li></ul>
	<ul> <li>Demonstrates commitment to competence</li> <li>Enforces accountability</li> </ul>				

#### COSO Framework of Internal Control

The following financial controls are in place to prevent potential fraud, waste and abuse within the government purchase card program.

- The purchase card has a limit of \$10,000 per cardholder.
- Purchase card policies are published defining the roles and rules of the program. The policies are reviewed and updated periodically.
- The Purchase Card Coordinator conducts reviews and audits of cardholder statements and supporting documentation.
- Any purchases that are deemed suspect are referred to the agency Head of Contracting.

Government travel cards issued to ABMC employees are not deemed a fraud risk as the travel card account is the cardholder's financial responsibility and not the agency's. Travel card usage by an individual cardholder is reviewed monthly by the OCFO for any suspected misuse.

The Office of Human Resources and the Office of Finance are reviewing internal controls, processes and procedures to identify possible areas for fraud within payroll processing.



Sculpture along the Wall of the Missing at Cambridge American Cemetery, England.



## AMERICAN BATTLE MONUMENTS COMMISSION

"Time will not dim the glory of their deeds." GENERAL OF THE ARMIES JOHN J. PERSHING

> American Battle Monuments Commission 2300 Clarendon Boulevard, Suite 500 Arlington, VA 22201

> > www.abmc.gov